V⁵⁺ Degradation of Sulfonated Radel Membranes

for Vanadium Redox Flow Batteries

Dongyang Chen, Michael A. Hickner

Electronic Supplementary Material

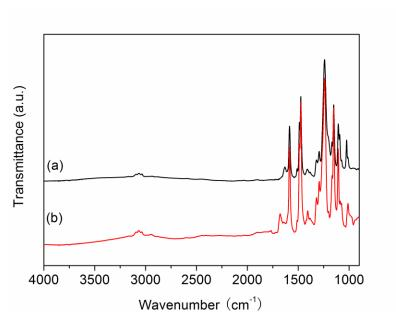


Figure S1. FTIR spectra of (a) S-Radel and (b) degraded S-Radel.

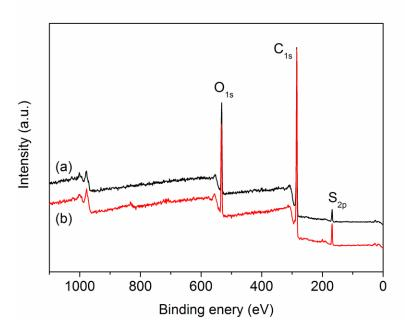
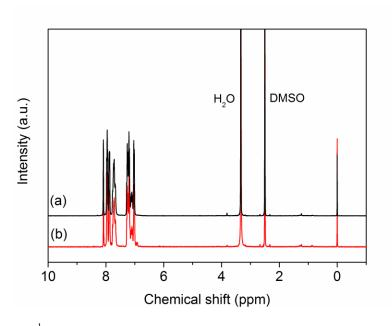


Figure S2. Survey scan XPS spectra of (a) S-Radel and (b) degraded S-Radel.



 $\textbf{Figure S3.} \ ^{1}\!H\ NMR\ spectra\ of\ (a)\ S-Radel\ and\ (b)\ degraded\ S-Radel\ in\ DMSO-d_{6}.$

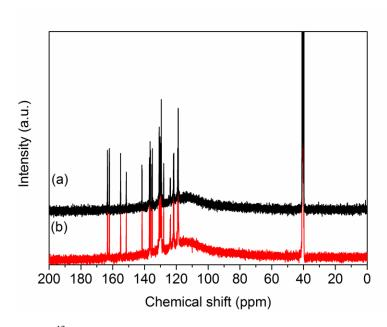


Figure S4. 13 C NMR of (a) S-Radel and (b) degraded S-Radel in DMSO-d₆.