

### Demographics of chemistry students and staff at UK higher education institutions 2012/13 to 2021/22

#### Overview

This report has been assembled by the Royal Society of Chemistry to show an overview of the demographics of Chemistry students and staff at UK Higher Education Institutions for the latest 10 years of available data. It presents HESA (https://www.hesa.ac.uk/) data provided by JISC Services Ltd., based on the HESA Student and Staff record.

Copyright Jisc 2023. Neither Jisc nor Jisc Services Limited can accept responsibility for any inferences or conclusions derived by third parties from data or other information supplied by Jisc or Jisc Services Limited.

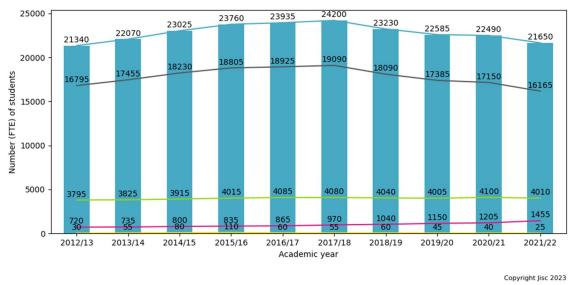
The Jisc Services Standard Rounding Methodology (https://www.hesa.ac.uk/about/regulation/dataprotection/rounding-and-suppression-anonymise-statistics) has been applied so that all <u>FTE (Full Time</u> <u>Equivalent)</u> counts displayed or plotted have been rounded to the nearest 5.

The report comprises numbers about chemistry students and staff at different levels of UK higher education institutions:

- General statistics of chemistry students and staff (total numbers)
- Demographics of chemistry students (percentage breakdowns by <u>domicile</u>, <u>school type</u>, <u>socio-economic classification</u>, <u>young/mature marker</u>, institution type, institution region, <u>sex</u>, <u>ethnicity</u>, <u>disability status</u>)
- Demographics of chemistry staff (percentage breakdowns by <u>nationality</u>, <u>terms of</u> <u>employment</u>, <u>academic employment function</u>, <u>age</u>, institution type, institution region, <u>sex</u>, <u>ethnicity</u>, <u>disability status</u>)

See the footnotes for details about the processing of the data.

# General statistics on chemistry students and staff at UK higher education institutions

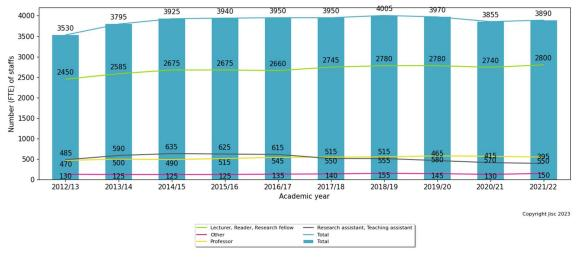


Doctorate Masters Other postgraduate Undergraduate

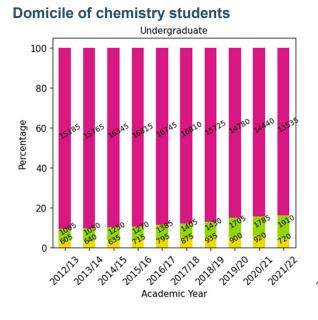
Total

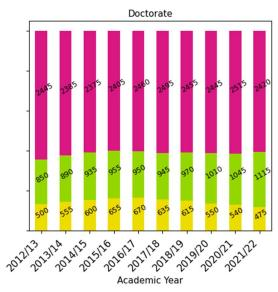
#### Student numbers 2012/13 to 2021/22

#### Staff numbers 2012/13 to 2021/22



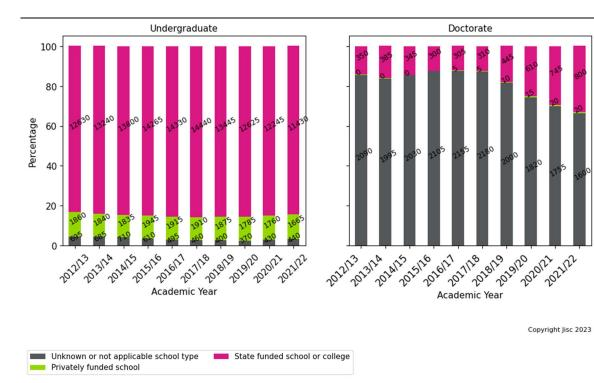
## What are the demographics of chemistry students by "level of study" at UK higher education institutions?



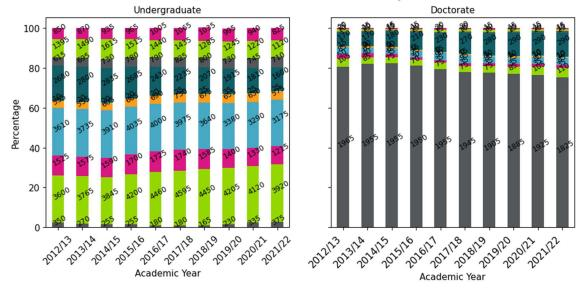


Copyright Jisc 2023





#### School type of UK domiciled chemistry students

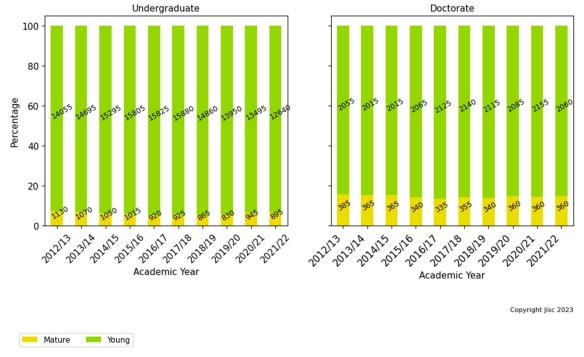


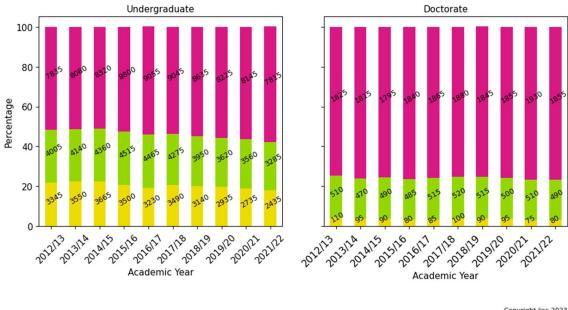
#### Socio-economic classification of UK domiciled chemistry students

Copyright Jisc 2023







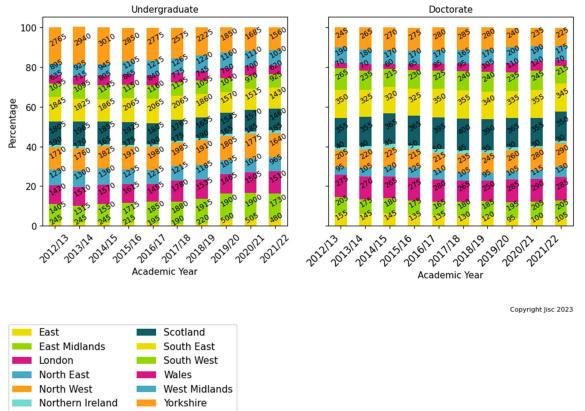


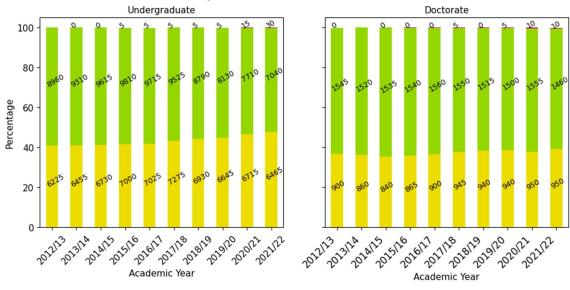
#### Institution type of UK domiciled chemistry students

Copyright Jisc 2023

Post-1992	Russell Group
Pre-1992	

#### Institution region of UK domiciled chemistry students



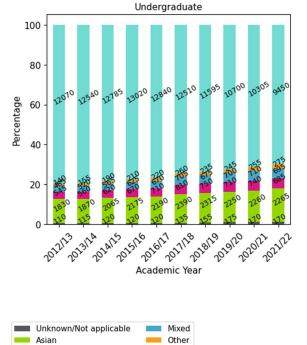


#### Sex of UK domiciled chemistry students

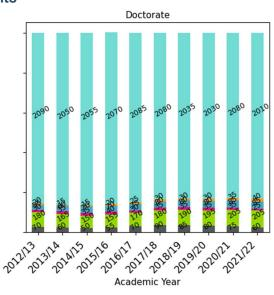
Copyright Jisc 2023

Female Male Other



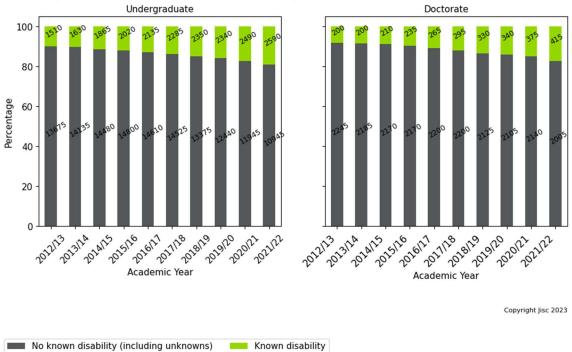


White



Copyright Jisc 2023

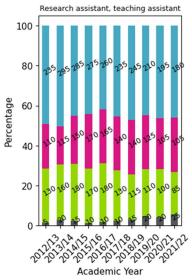
Black

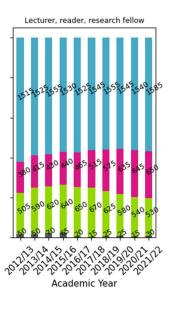



#### Disability status of UK domiciled chemistry students

## What are the demographics of chemistry staff by "contract level" at UK higher education institutions?

#### Nationality of chemistry staff



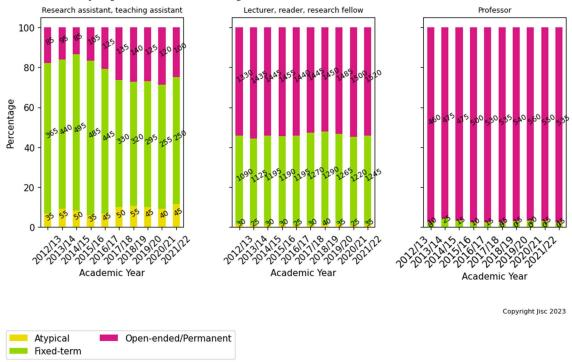


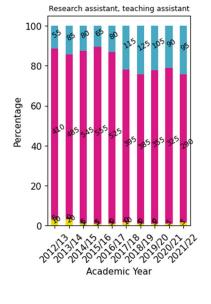


Copyright Jisc 2023



#### Terms of employment of chemistry staff





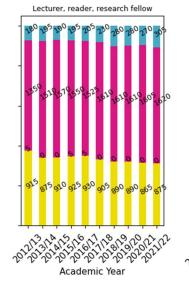
Teaching and research

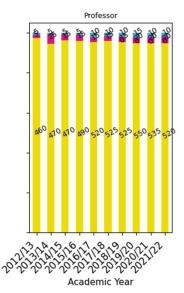
Neither teaching nor research



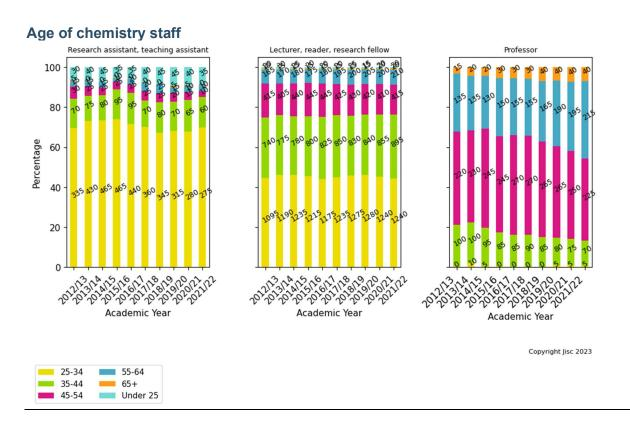
Research

Teaching

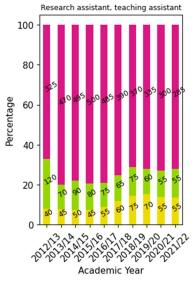


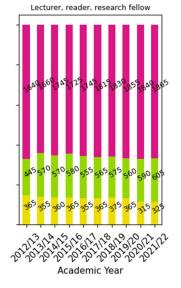


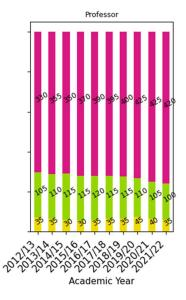
Copyright Jisc 2023







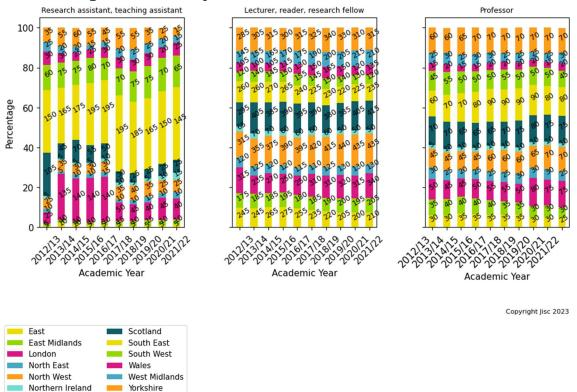


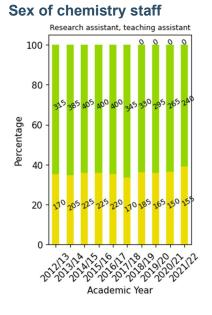


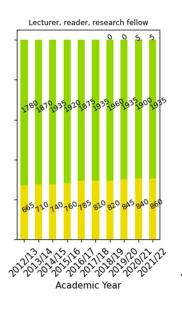
Copyright Jisc 2023



#### Institution region of chemistry staff



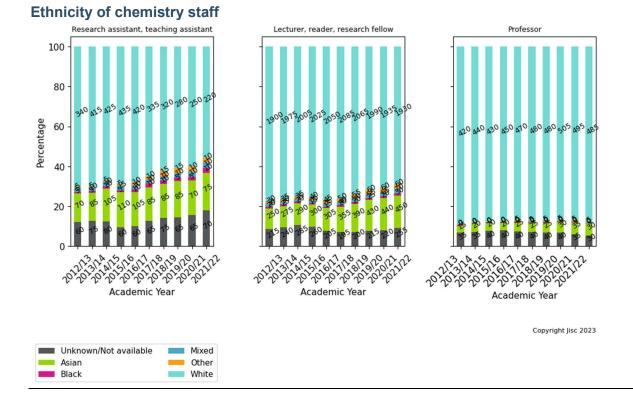


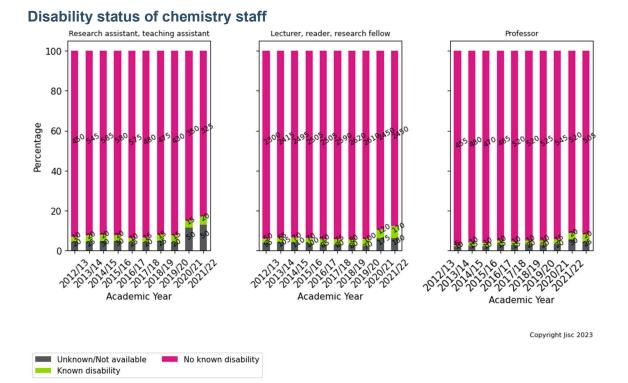




Copyright Jisc 2023







### Footnotes

- 1. Student numbers are based on the summed <u>FTE (Full Time Equivalent)</u> values of the Student dataset, years 2012/13 to 2021/22. The following filters have been applied:
  - "Subject of study (Principal subject JACS 3.0) (2012/13-2018/19)" includes only "(F1) Chemistry" or "Subject of study (CAH3) (2019/20 onwards)" includes only "(CAH07-02-01) chemistry"
  - "<u>Session population marker</u>" includes only "The instance is counted within the HE session population"
  - Some HESA diversity characteristics are only populated for students with UK domicile, so all of the breakdown graphs apart from that showing "Domicile" are filtered to only show UK domiciled students

"Institution type" has been determined by mapping "HE provider" onto the groups "Russell Group universities", "Non-Russell Group universities" ("1992-2000" and "Post 2000") or "Post-1992 universities" ("1960-1991", "1600-1959" and "Before 1600").

"Institution region" has been determined by mapping "<u>HE provider</u>" onto the groups "South East", "London", "Scotland", "West Midlands", "East", "South West", "East Midlands", "Northern Ireland", "Yorkshire", "North West", "Wales", "North East".

- 2. Staff numbers are based on the summed <u>FTE (Full Time Equivalent)</u> values of the Staff dataset, years 2012/13 to 2021/22. The following filters have been applied:
  - "<u>Academic employment function</u>" includes: "Academic contract that is both teaching and research"; "Academic contract that is neither teaching nor research"; "Academic contract that is research only"; "Academic contract that is teaching only" but excludes: "Unknown", "Not an academic contract"
  - "Cost centre" includes: "(11) Chemistry" and "(113) Chemistry"
  - "Staff contract session population" includes only "Contract counted within session population"

The following groupings have been applied to the staff dataset, based on the HESA variable "<u>Contract level (Full) (since 2012/13)</u>":

- "Professor" corresponds to value "Professor"
- "Lecturer, Reader, Research fellow" corresponds to: "Non-Academic section manager, Senior/principal lecturer, Reader, Principal Research fellow"; "Team Leader(Professional, Technical, Administrative), Lecturer, Senior Lecturer, Senior Research Fellow"; "Senior Professional(Technical), Lecturer, Research fellow, Researcher (senior research assistant), Teaching fellow"
- "Research assistant, Teaching assistant" corresponds to: "Senior Administrative staff ( Professional/technical) Research assistant, Teaching assistant"
- "Other" corresponds to: "Senior Management"; "Head of schools/Senior function head"; "Function head"; "Assistant professional staff, Administrative staff"; "Junior Administrative Staff, Clerical Staff, Technician/Craftsmen, Operative"; "Routine task provider"; "Simple task providerr"; "Not applicable"; "Unknown"

"Institution type" has been determined by mapping "<u>HE provider</u>" onto the groups "Russell Group universities", "Non-Russell Group universities" ("1992-2000" and "Post 2000") or "Post-1992 universities" ("1960-1991", "1600-1959" and "Before 1600").

"Institution region" has been determined by mapping "<u>HE provider</u>" onto the groups "South East", "London", "Scotland", "West Midlands", "East", "South West", "East Midlands", "Northern Ireland", "Yorkshire", "North West", "Wales", "North East".

"Staff age" has been determined by mapping "<u>Age</u>" onto 10 year age ranges.