Supplemental Figures 1-3 for "Superposition of an AC electric field improves the discrimination between peptides in nanopore analysis".

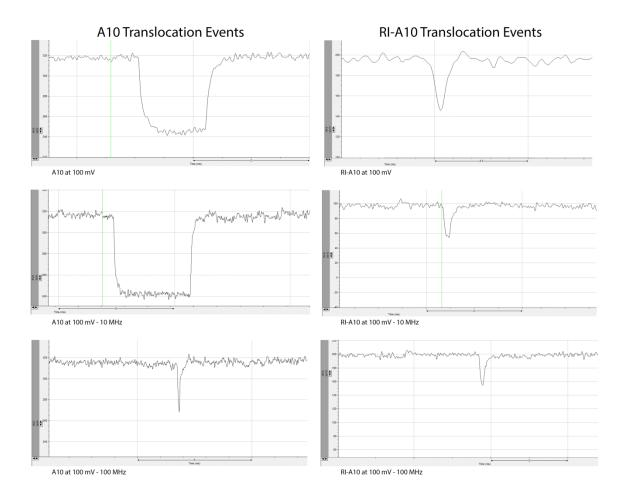


Fig 1S. Expanded screen shots for typical translocation events for A10 and RI-A10.

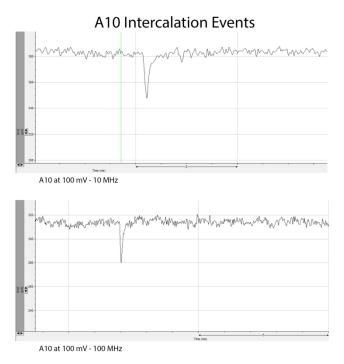


Fig 2S. Expanded screen shots for typical intercalation events for A10.

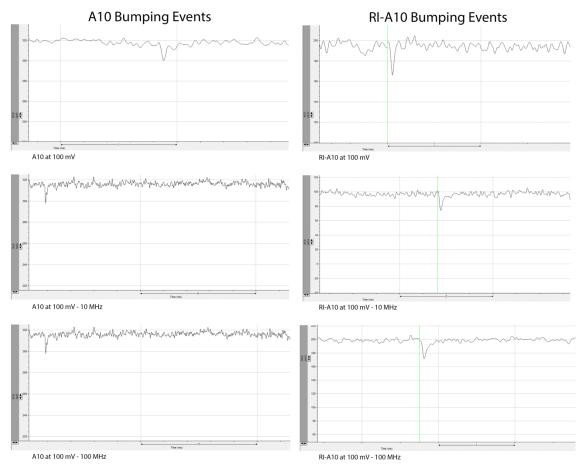


Fig 3S. Expanded screen shots for typical bumping events for A10 and RI-A10.