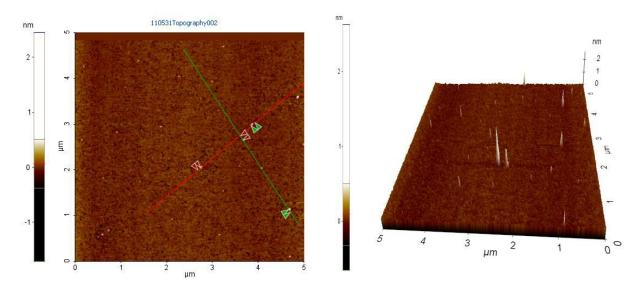
Supporting Information for

## Gold Nanorod Synthesis Catalysed by Au Clusters

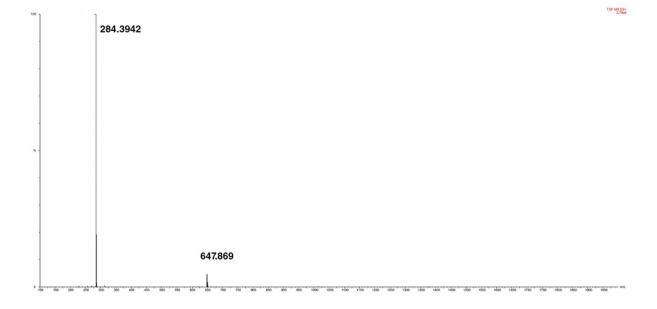
Yasser A. Attia, Carlos Vázquez-Vázquez, M. Carmen Blanco, David Buceta and M. Arturo López-Quintela

**Table of Contents** 

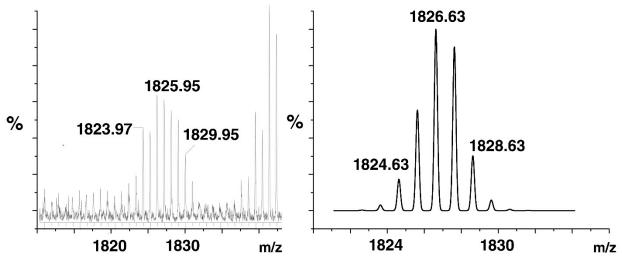
Figures S1-S3



**Figure S1:** AFM images of the Au seeds solution after 10 min of preparation. Average size:  $1.5 \pm 0.2$ nm.



**Figure S2:** General positive ESI-mass spectrum of the seeds solution, at 5 min, after precipitation of the CTAB excess.



**Figure S3:** Enlarged positive ESI-mass spectrum of the observed peak, which can be associated to  $[Au_6(CTA)_2B_6H_{9-11}]$ , (left) experimental and (right) theoretical.