Electronic Supplementary Material (ESI) for RSC Advances. This journal is © The Royal Society of Chemistry 2016

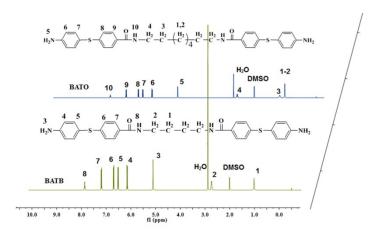


Figure S1 The ¹H-NMR spectra of monomers (BATB and BATO).

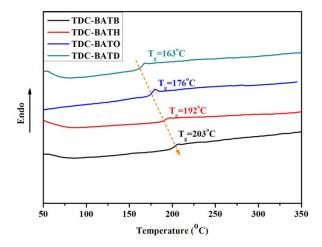


Figure S2 The DSC curves of TDC-BATB, TDC-BATH, TDC-BATO and TDC-

BATD at a heating rate of 10 °C/min in N₂.

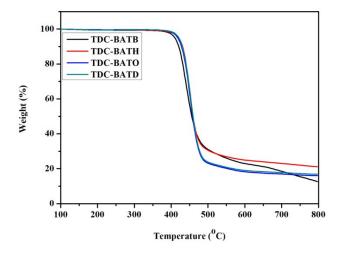


Figure S3 The TGA curves of TDC-BATB, TDC-BATH, TDC-BATO and TDC-

BATD at a heating rate of 10 °C/min in N₂.