## Effective Management of Polyethers through Depolymerization to Symmetric and

## **Unsymmetric Glycol Diesters Using Proton-exchanged Montmorillonite Catalyst**

Zen Maeno, Shota Yamada, Takato Mitsudome, Tomoo Mizugaki, Koichiro Jitsukawa\*

# **Supporting Information**

### **Product Identification**

Products 2, 13, and 14 were identified using GC and GC-MS. The CG retention times were identical with those of commercially available authentic samples. Products 11 and 12 were isolated from the reaction mixture of the depolymerization of polyethers 9 and 10, respectively. After the reaction, H-mont was removed by filtration and washed with  $CH_2Cl_2$ , and then the reaction mixture was washed with saturated aq. NaHCO<sub>3</sub> to remove benzoic acid. The organic phase was concentrated by evaporation to afford the crude product. The desired product was obtained by recrystallization, and the solid obtained was washed with diethyl ether. The structure was identified by <sup>1</sup>H and <sup>13</sup>C NMR and GCMS.

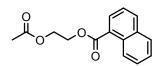
A series of authentic samples of unsymmetric glycol diesters **15–18** were synthesized as follows. A mixture of acyl chloride (33.6 mmol) and THF (20 mL) was added slowly to the THF solution (30 mL) containing 2-hydroxyethyl acetate (5 g, 48 mmol) and trimethylamine (9.7 g, 96 mmol) cooling in an ice bath, and the resulting mixture was stirred for 12 h. The reaction mixture was filtered, washed with THF, and the filtrate concentrated by evaporation. The crude product was purified by column chromatography or Kugelrohr. The structure was confirmed by <sup>1</sup>H and <sup>13</sup>C NMR measurements and GCMS.

### Spectrum data

᠕ᢩ᠕

2-(acetoxyl)ethyl benzoate (15) [CAS No. 38353-69-4]

<sup>1</sup>H NMR: (400 MHz, CDCl<sub>3</sub>): 8.14–7.95 (m, 2H, aryl), 7.64–7.45 (m, 3H, aryl), 4.64–4.46 (m, 2H, OCH<sub>2</sub>),
4.46–4.28 (m, 2H, OCH<sub>2</sub>), 2.09 (s, 3H, CH<sub>3</sub>).
<sup>13</sup>C NMR: (100 MHz, CDCl<sub>3</sub>): 170.71, 166.22, 133.04, 129.77, 129.60, 128.32, 62.62, 62.10, 20.70.
<sup>1</sup>HNMR and <sup>13</sup>CNMR results were consistent with previously reported values. See ref S1.



2-acetyloxyethyl naphthalene-1-carboxylate (16)

<sup>1</sup>H NMR: (400 MHz, CDCl<sub>3</sub>): 8.91 (d, 1H, aryl, *J* = 8.70 Hz), 8.21 (dd, 1H, aryl, *J* = 7.32 and 1.37 Hz), 8.03 (d, 1H, aryl, *J* = 8.24 Hz), 7.89 (d, 1H, aryl, *J* = 8.24 Hz), 7.67–7.58 (m, 1H, aryl), 7.58–7.46 (m, 2H, aryl), 4.72–4.58 (m, 2H, OCH<sub>2</sub>), 4.58–4.42 (m, 2H, OCH<sub>2</sub>), 2.12 (s, 3H, CH<sub>3</sub>).

<sup>13</sup>C NMR: (100 MHz, CDCl<sub>3</sub>): 170.8, 167.2, 133.8, 133.6, 131.3, 130.4, 128.6, 127.8, 126.7, 126.2, 125.7, 124.6, 62.7, 62.2, 20.8.

IR (neat, cm<sup>-1</sup>): 3050 ( $C_{aryl}$ -H stretch), 2956 (CH<sub>2</sub> stretch), 1742 (C=O stretch), 1717 (C=O stretch), 1593 (C=C aromatic stretch), 1440 (CH<sub>3</sub> asymmetric stretch), 1373 (CH<sub>3</sub> symmetric stretch), 1231 (C(=O)-O stretch), 1196 (C(=O)-O stretch), 783 ( $C_{aryl}$ -H bending).

HRMS (EI): calculated (for C<sub>15</sub>H<sub>14</sub>O<sub>4</sub>) 258.0892, found 258.0892.

CI 2-acetoxyethyl 2-(4-chlorophenyl)acetate (17)

<sup>1</sup>H NMR: (400 MHz, (CD<sub>3</sub>)<sub>2</sub>SO): 7.41–7.26 (m, 4H, aryl), 4.30–4.16 (m, 4H, C<sub>2</sub>H<sub>4</sub>), 3.74–3.68 (m, 2H, CH<sub>2</sub>), 1.99 (s, 3H, CH<sub>3</sub>).

<sup>13</sup>C NMR: (100 MHz, (CD<sub>3</sub>)<sub>2</sub>SO) :171.1, 170.7, 133.5, 131.5, 131.2, 128.5, 62.6, 62.0, 20.8.

IR (neat, cm<sup>-1</sup>): 3031 ( $C_{aryl}$ -H stretch), 2959 (CH<sub>2</sub> stretch), 1741 (C=O stretch), 1960 (C=C aromatic stretch), 1492 (CH<sub>3</sub> asymmetric stretch), 1375 (CH<sub>3</sub> symmetric stretch), 1229 (C(=O)-O bending), 807 ( $C_{aryl}$ -H bending). HRMS (FAB): calculated (for  $C_{12}H_{14}O_4Cl$ ) 256.0502, found 257.0580 [M+H]<sup>+</sup>.

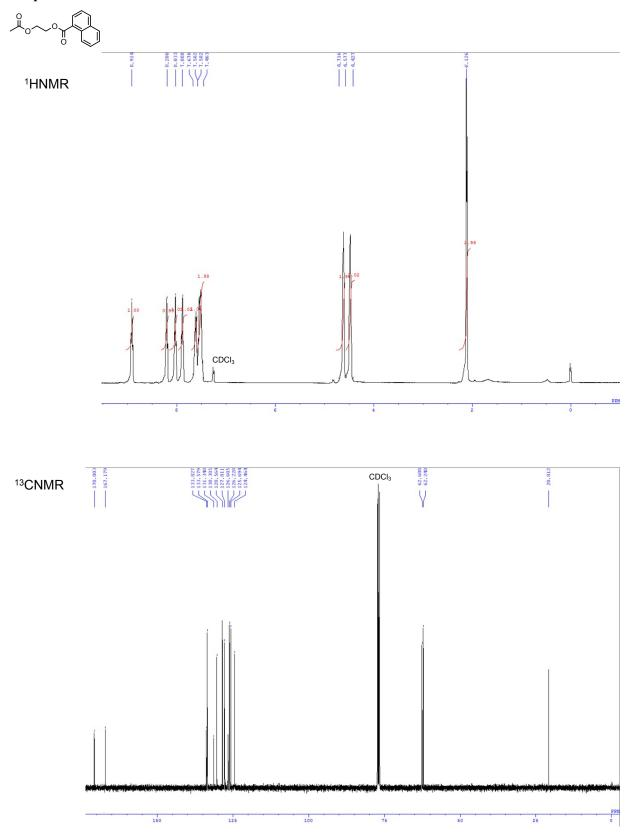
<sup>1</sup>H NMR: (400 MHz, CDCl<sub>3</sub>): 4.27 (s, 4H, OC<sub>2</sub>H<sub>4</sub>), 2.33 (t, 2H, CH<sub>2</sub>, *J* = 7.78 Hz), 2.08 (s, 3H, CH<sub>3</sub>), 1.67–1.57 (m, 2H, CH<sub>2</sub>), 1.37–1.20 (m, 16H, C<sub>8</sub>H<sub>16</sub>), 0.88 (t, 3H, CH<sub>3</sub>, *J* = 7.32 Hz).

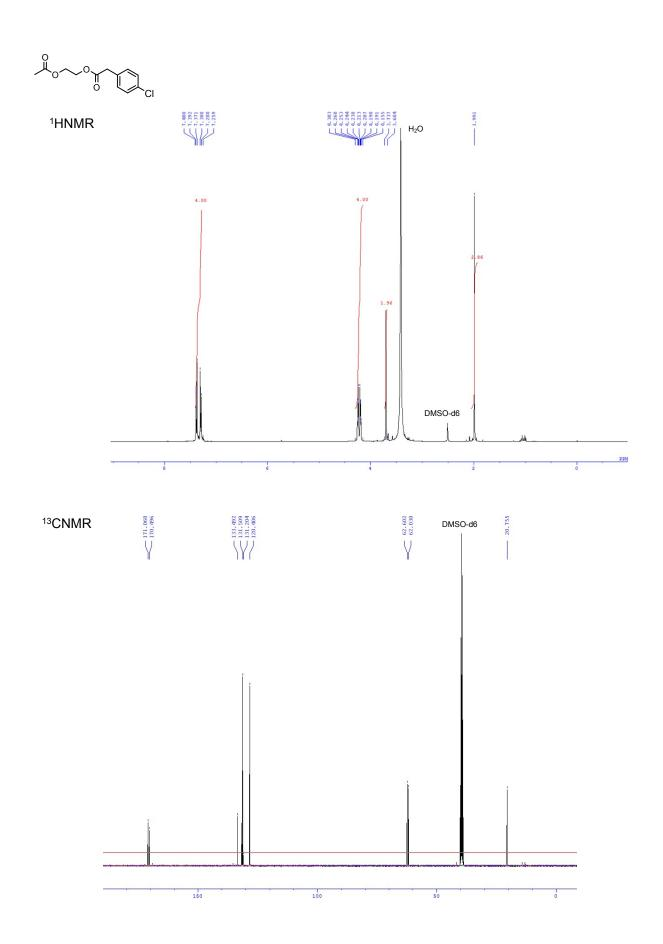
<sup>13</sup>C NMR: (100 MHz, CDCl<sub>3</sub>) :173.6, 170.8, 62.3, 61.9, 34.2, 31.9, 29.6, 29.5, 29.3, 29.2, 29.1, 24.9, 22.7, 20.8, 14.1.

IR (neat, cm<sup>-1</sup>): 2954 (CH<sub>2</sub> stretch), 2926 (CH<sub>2</sub> stretch), 2858 (CH<sub>2</sub> stretch), 1745 (C=O stretch), 1459 (CH<sub>3</sub> asymmetric stretch), 1376 (CH<sub>3</sub> symmetric stretch), 1229 (C(=O)-O stretch).

HRMS (EI): calculated (for  $C_{16}H_{30}O_4$ ) 286.2144, found 286.2145.

NMR spectra





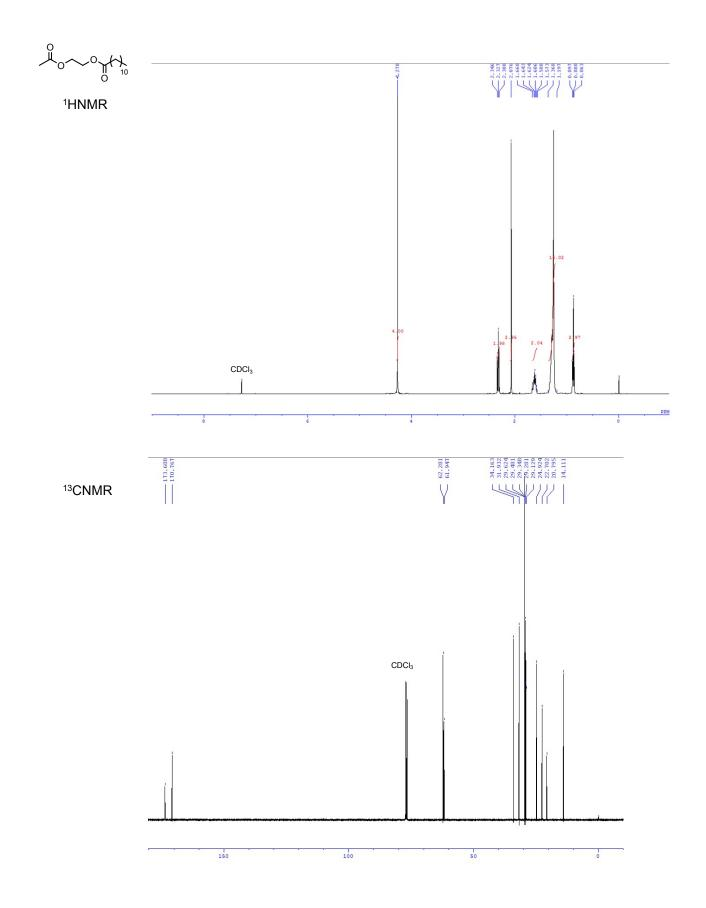
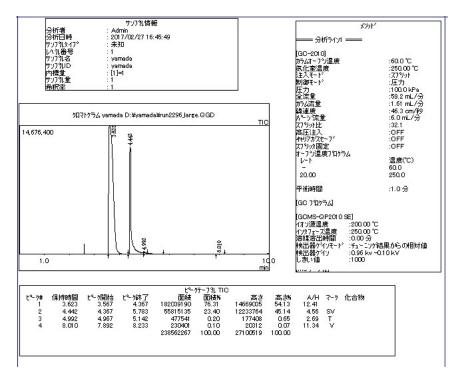


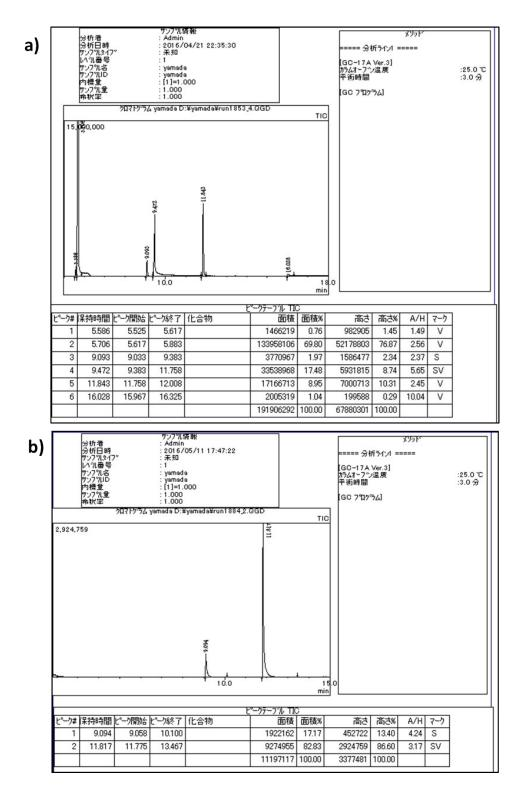
 Table S1. Effect of Ac<sub>2</sub>O and benzoic acid amounts on catalytic depolymerization of 1 to unsymmetric glycol diester 15.

I + Ac <sub>2</sub> O + PhCo	$Ac_2O + PhCO_2H \xrightarrow{H-mont}$			, Ph <sup>→</sup> o diester	$Me^{Me^{-1}}O^{O} Me^{-1}Ph^{O}$ <b>13</b> Symmetric glycol of		
Catalyst	Ac <sub>2</sub> O [mmol]	PhCO <sub>2</sub> H [mmol]	Time [min]	15	Yield [%] <sup>a</sup> <b>13</b>	2	_
H-mont	6	3	180	40	57	3	
H-mont	6	6	180	57	34	7	
H-mont	6	9	180	62	28	10	
H-mont	6	12	180	60	23	16	
H-mont	6	9	60	59	22	11	
H-mont	6	9	90	64	24	11	
ZnBr <sub>2</sub> <sup>b</sup>	6	9	90	0	0	0	
Zn(OTf) <sub>2</sub> <sup>b</sup>	6	9	90	12	21	0	

Reaction conditions: polyether (2.4 mmol per oxyethylene unit),  $Ac_2O$  (6 mmol),  $PhCO_2H$  (3-12 mmol), H-mont (0.2 g), dodecane (2 mL) 160 °C. <sup>a</sup> Determined by GC and GCMS using an internal standard method. <sup>b</sup> 0.172 mmol of Zn complex was used insted of H-mont.



**Figure S1**. GCMS spectrum of crude solution of the multigram-scale reaction. Retention time, 4.4 min: ethylene glycol diacetate, 3.6 min: AcOH, 5.0 min ethylene glycol monoacetate.



**Figure S2**. GCMS spectrum of a) crude solution of the depolymerization of polyether **1** with Ac<sub>2</sub>O/lauric acid and b) mixture of 2-(acetoxyl)ethyl laurate (**18**) and biphenyl. Retention time, 5.6 min: ethylene glycol diacetate (**13**), 5.7 min: dodecan (solvent), 9.0 min: biphenyl (internal standard), 9.5 min: lauric acid, 11.8 min: 2-(acetoxyl)ethyl laurate (**18**), 16.0 min: ethylene glycol dilaurate.

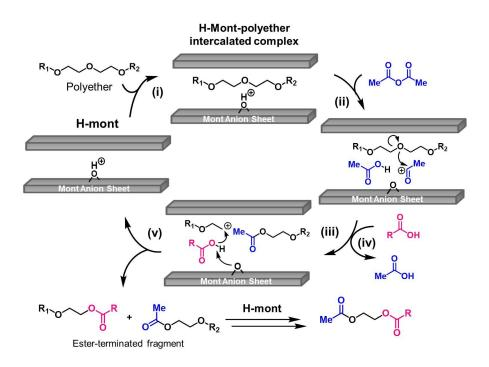
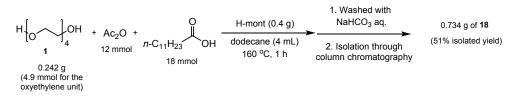


Figure S3. A possible reaction mechanism of depolymerization of polyethers with  $Ac_2O/RCO_2H$  to unsymmetric glycol diester.

The reaction might proceeds as follows: (i) polyether is intercalated into the interlayer space of Hmont; (ii) Ac<sub>2</sub>O is activated at the Brønsted acid site to form acetyl cations and AcOH; (iii) the C–O bond of polyether is cleaved by attack of the acetyl cation to give an acetate-terminated fragment and carbocation-terminated fragment; (iv) the resulting AcOH is exchanged with RCO<sub>2</sub>H; (v) the reaction of RCO<sub>2</sub>H with the remaining carbocation-terminated fragment results in other ester-terminated fragment. These ester-terminated fragments are further depolymerized by H-mont to afford an unsymmetric glycol diester. The occurrence of step (iv) was supported by the adsorption experiment of H-mont where the addition of an excess amount of PhCO<sub>2</sub>H promoted the desorption of the adsorbed AcOH.



Scheme S1. Depolymerization of polyether 1 with Ac<sub>2</sub>O/lauric acid

#### References

[S1] A. Cosxkun, M. Güney, A. Dasxtan, M. Balci, Tetrahedron, 2007, 63, 4944–4950.