Supplementary Information

Photosensitizer (PS)/polyhedral oligomeric silsesquioxane (POSS)-crosslinked

nanohybrids for enhanced imaging-guided photodynamic cancer therapy

Ya-Xuan Zhu,^a[‡] Hao-Ran Jia,^a[‡] Zhan Chen,^b and Fu-Gen Wu^{*a}

^aState Key Laboratory of Bioelectronics, School of Biological Science and Medical Engineering, Southeast University, Nanjing 210096, P. R. China. E-mail: wufg@seu.edu.cn ^bDepartment of Chemistry, University of Michigan, 930 North University Avenue, Ann Arbor, Michigan 48109, United States

[‡]These authors contributed equally to this work.

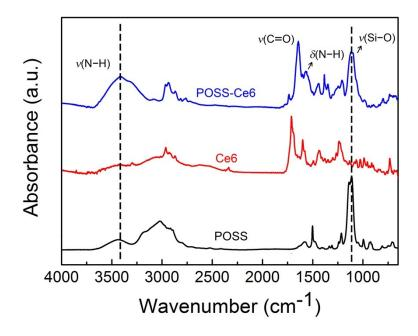


Fig. S1 The FTIR spectra of POSS-Ce6, Ce6 and POSS.

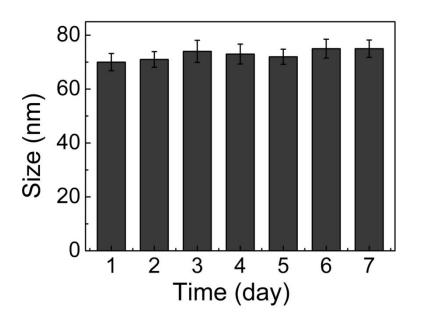


Fig. S2 The size change of POSS-Ce6-PEG NPs in culture medium within a week.

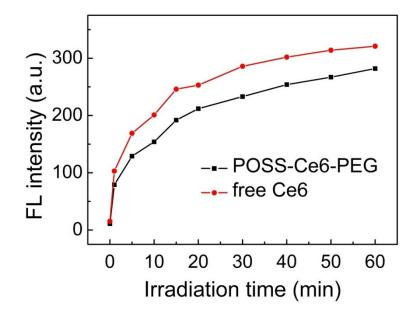


Fig. S3 ${}^{1}O_{2}$ generation of free Ce6 and POSS-Ce6-PEG by measuring the fluorescence intensities of SOSG under various laser irradiation (670 nm, 8 mW/cm²) time periods.