Supporting Information

A Series of Intrinsically Chiral Gold Nanocage Structures

Xiaojing Liu and Ian P. Hamilton*

Department of Chemistry, Wilfrid Laurier University, Waterloo, N2L 3C5, Ontario, Canada

*ihamilto@wlu.ca

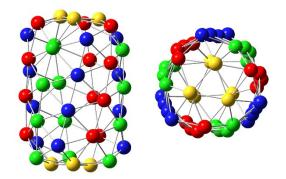


Fig. S1. Au₄₂ (C_3) with color coding to highlight the three distinct helical strands.

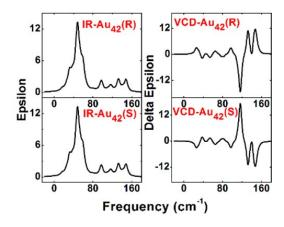


Fig. S2. IR and VCD spectra of Au_{42} (C_3).

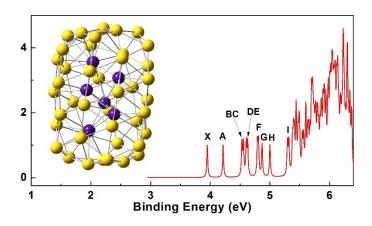


Fig. S3. Anionic $Au_6@Au_{42}$ (C_3) and its simulated PES spectrum (peak assignments are tentative).