SUPPLEMENTARY INFORMATION FOR

"A TPE-benzothiazole piezochromic and acidichromic molecular switch with high solid state luminescent efficiency"

Chunping Ma, $^{\ddagger ab}$ Jiajun He, $^{\ddagger c}$ Bingjia Xu, d Gaoyi Xie, $^{\ast cf}$ Zongliang Xie, c Zhu Mao c and Zhenguo Chi $^{\ast c}$

- ^a Key Laboratory of Light Metal Materials Processing Technology of Guizhou Province, Guizhou Institute of Technology, Guiyang 550003, China.
- ^b School of Materials and Metallurgical Engineering, Guizhou Institute of Technology, Guiyang 550003, China.
- ^c PCFM Lab, GDHPPC Lab, Guangdong Engineering Technology Research Center for Highperformance Organic and Polymer Photoelectric Functional Films, State Key Laboratory of OEMT, School of Chemistry and Chemical Engineering, Sun Yat-sen University, Guangzhou 510275, China. E-mail: chizhg@mail.sysu.edu.cn
- ^d Key Laboratory of Theoretical Chemistry of Environment, Ministry of Education, School of Chemistry and Environment, South China Normal University, Guangzhou 510006, China.
- ^e College of Chemical Engineering, Guizhou Institute of Technology, Guiyang 550003, China; E-mail: xiegaoyi@126.com
- f Guizhou Material Industry Technology Research Institute, Guiyang 550014, China. E-mail: xiegaoyi@126.com

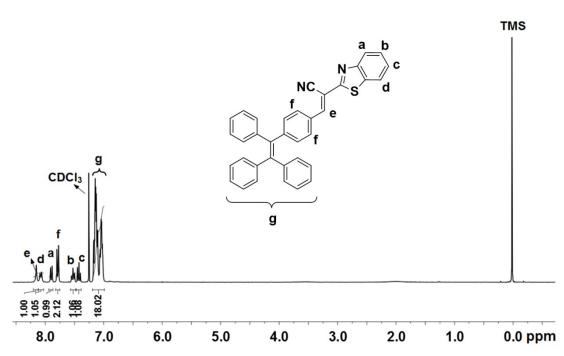


Fig. S1 ¹H-NMR spectrum of B-TPEAN.

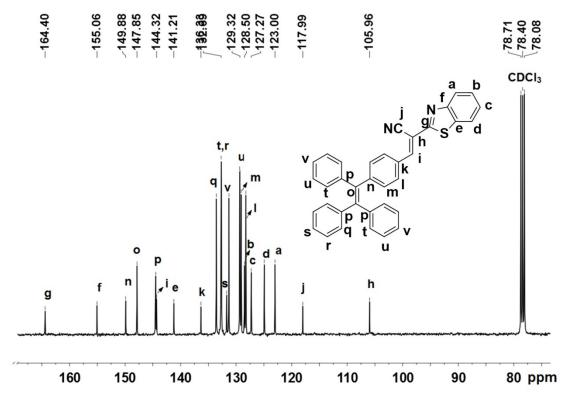


Fig. S2 ¹³C-NMR spectrum of B-TPEAN.

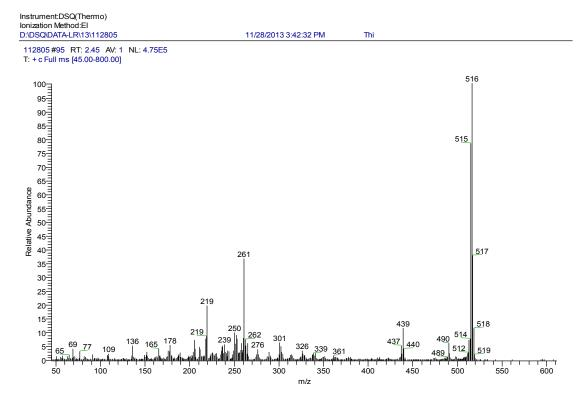


Fig. S3 MS spectrum of B-TPEAN.

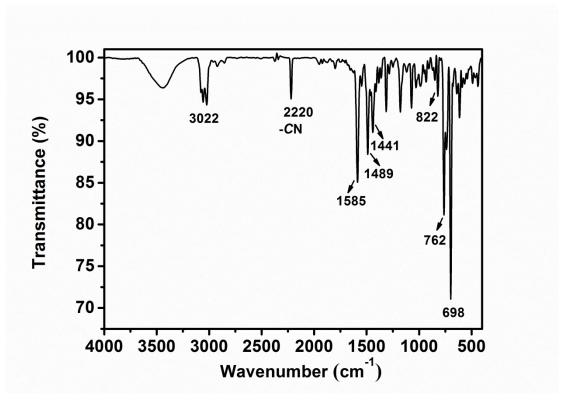


Fig. S4 FT-IR spectrum of B-TPEAN.

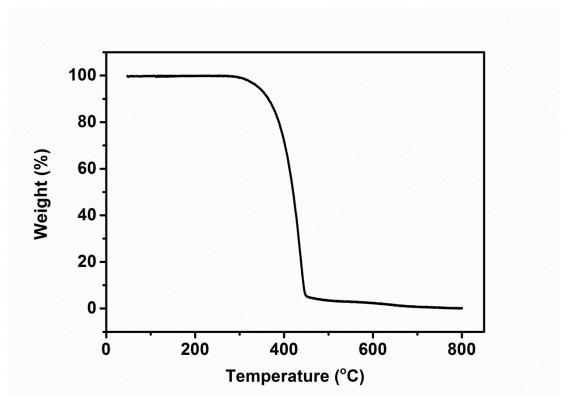


Fig. S5 TGA curve of B-TPEAN.