Highly sensitive fluorescent detection of glutathione and histidine based on the $Cu(\ II \)\text{-thiamine system}$

Pengjuan Ni,*a Dafeng Jiang,b Chuanxia Chen,a Yuanyuan Jiang,a Yizhong Lu*a and Zhenlu Zhao*a

^aSchool of Materials Science and Engineering, University of Jinan, Jinan 250022, China

^bShandong Center for Disease Control and Prevention, Jinan 250014, China

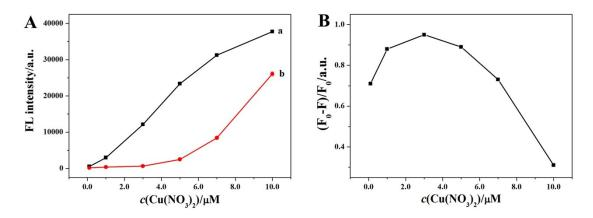


Figure S1 (A) The maximum emission intensity of Cu(\mathbb{I})-GSH system in the absence (a) and presence (b) of GSH (5.0 μ M) as a function of Cu(NO₃)₂ concentration. (B) Effect of Cu(NO₃)₂ concentration on $(F_0$ - $F)/F_0$. NaOH concentration: 44 mM; TH concentration: 0.1 mM; incubation temperature: 20 °C; incubation time: 15 min.

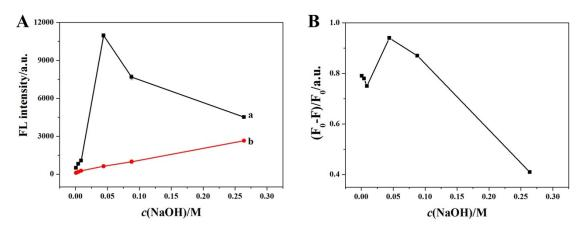


Figure S2 (A) Effect of NaOH concentration on maximum emission intensity of Cu(\mathbb{I})-GSH system in the absence (a) and presence (b) of GSH (5.0 μ M). (B) The plot of $(F_0\text{-}F)/F_0$ versus NaOH concentration. Cu²⁺ concentration: 3.0 μ M; TH concentration: 0.1 mM; incubation temperature: 20 °C; incubation time: 15 min.

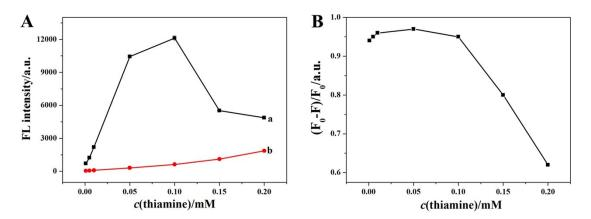


Figure S3 (A) Impact of TH concentration on the maximum emission intensity of Cu(\mathbb{I})-GSH system in the absence (a) and presence (b) of GSH (5.0 μ M). (B) The plot of $(F_0$ - $F)/F_0$ versus TH concentration. NaOH concentration: 44 mM; Cu²⁺ concentration: 3.0 μ M; incubation temperature: 20 °C; incubation time: 15 min.

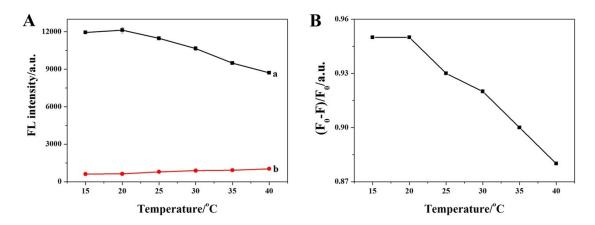


Figure S4 (A) Variation of maximum emission intensity of Cu(\mathbb{I})-GSH system in the absence (a) and presence (b) of GSH (5.0 μ M) as a function of incubation temperature. (B) Impact of incubation temperature on $(F_0-F)/F_0$. NaOH concentration: 44 mM; Cu²⁺ concentration: 3.0 μ M; TH concentration: 0.1 mM; incubation time: 15 min.

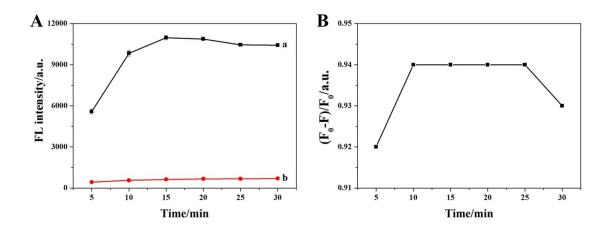


Figure S5 (A) Variation of maximum emission intensity of Cu(\mathbb{I})-GSH system in the absence (a) and presence (b) of GSH (5.0 μ M) as a function of incubation time. (B) Effect of incubation time on $(F_0$ - $F)/F_0$. NaOH concentration: 44 mM; Cu²⁺ concentration: 3.0 μ M; TH concentration: 0.1 mM; incubation temperature: 20 °C.