Electronic Supplementary Material (ESI) for Faraday Discussions. This journal is © The Royal Society of Chemistry 2019

Structural analysis of heavy oil fractions after

- 2 hydrodenitrogenation by high-resolution tandem mass
- 3 spectrometry and ion mobility spectrometry.
- 5 Johann Le Maître^{1,2,3}, Marie Hubert-Roux^{1,3}, Benoit Paupy^{2,3}, Sabrina Marceau^{2,3}, Christopher Rüger¹, Carlos
- 6 Afonso^{1,3}, Pierre Giusti^{2,3}
- 8 ¹, Normandie Université, COBRA, UMR 6014 et FR 3038; Université de Rouen;
- 9 INSA de Rouen; CNRS, IRCOF, Mont Saint Aignan Cedex, France
- 10 ²TOTAL Refining & Chemicals, Total Research & Technology Gonfreville, BP 27, 76700 Harfleur, France.
- 11 ³CNRS Joint Laboratory C2MC, Complex Matrices Molecular Characterization CNRS (France) BP 27, 76700
- 12 Harfleur, France

7

13

14

15

16 17

Supporting Information

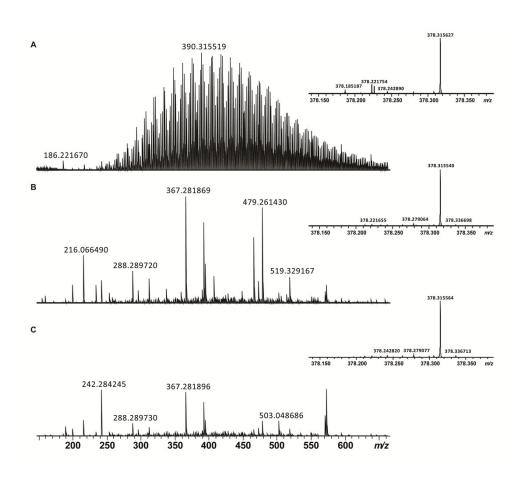


Figure S1. ESI(+) mass spectra of the feed VGO (A), Effluent 70 ppm (B) and Effluent 10 ppm (C) recorded by FTICRMS.

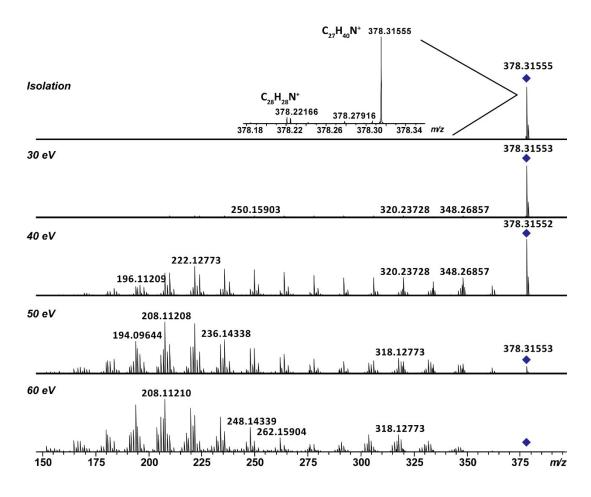
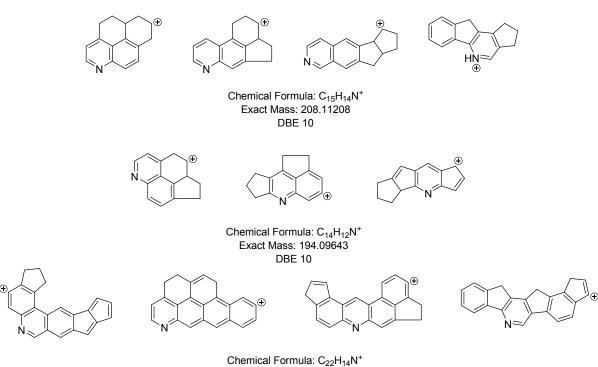


Figure S2. ESI/MS/MS spectra of the precursor ion at m/z 378.31553 ($C_{27}H_{40}N^+$, DBE 9) and m/z 378.22166 ($C_{28}H_{28}N^+$, DBE 16) at collision energies 30 eV, 40 eV, 50 eV and 60 eV.



Chemical Formula: C₂₂H₁₄N⁺ Exact Mass: 292.11208 DBE 17

18

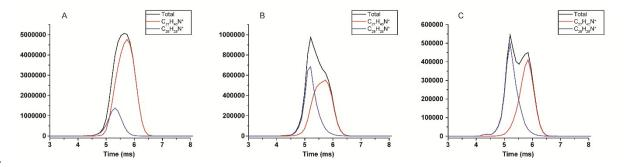
19 20 

Figure S4. Superposition of the ion mobility spectra of the isobars of m/z 378 for (A) VGO, (B) effluent mild HDN (70 ppm) and (C) effluent deep HDN (10 ppm) process (m/z 378.31553 ($C_{27}H_{40}N^+$, DBE 9) in blue and m/z 378.22166 ($C_{28}H_{28}N^+$, DBE 16) in red)

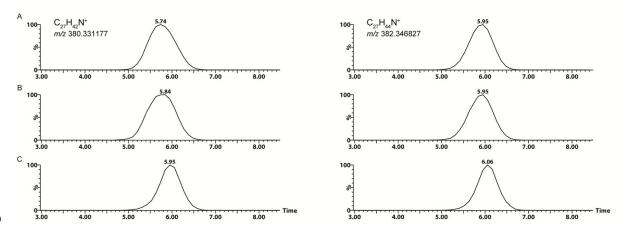


Figure S5. Ion mobility spectra of the m/z 380.331177 ($C_{27}H_{42}N^+$, DBE 8) and m/z 382.346827 ($C_{27}H_{44}N^+$, DBE 7) selected in the quadrupole for VGO (A), Effluent 70 ppm (B) and Effluent 10 ppm (C) process.

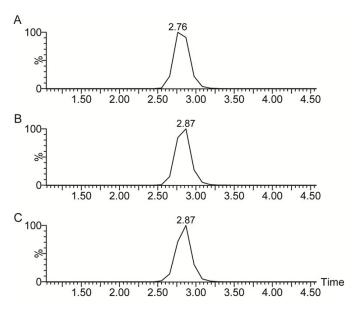


Figure S6. Ion mobility spectra of $C_{15}H_{14}N^+$ m/z 208.11208 (DBE 10) fragment ion from refractory precursor ions fragmented in the 70eV Trap for (A) VGO, (B) effluent mild HDN (70 ppm) and (C) effluent deep HDN (10 ppm) process.