Preparation of phenyl group functionalized $g\text{-}C_3N_4$ nanosheets with extended electron delocalization for enhanced visible-light photocatalytic activity

Yunfeng Li,
a Renxi Jin,
b Gaijuan Li,
c Xianchun Liu,
a Min Yu,
a Yan Xing,
*a and Zhan Shi $^{\rm d}$

Figure S1. The proposed reaction mechanism of co-polymerization steps for urea and benzamide

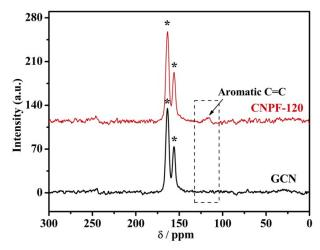


Figure S2. Solid-state ¹³C NMR spectra of GCN and CNPF-120 samples.

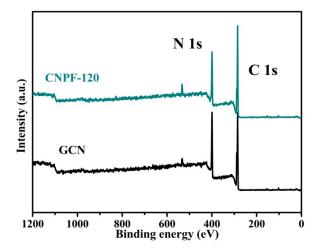


Figure S3. XPS survey spectra of GCN and CNPF-120.

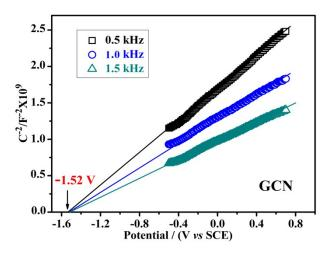


Figure S4. Mott-Schottky plots of GCN with the frequency of 0.5, 1.0 and 1.5 kHz.

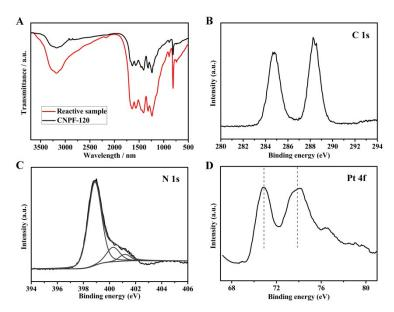


Figure S5. A) FT-IR and B-D) high-resolution XPS spectra of CNPF-120 after photocatalytic reaction.

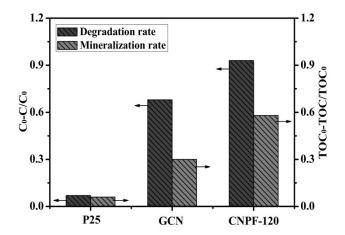


Figure S6. Changes of TOC for photo-degradation of RhB over different photocatalysts.