Electronic Supplementary Material (ESI) for Analytical Methods. This journal is © The Royal Society of Chemistry 2019

A Rhodamine-Based Fluorescent Probe for Fe³⁺: Synthesis,

Theoretical Calculation and Bioimaging Application

Supporting Information

Zhao Cheng, a* Lei Zheng, a Hao Xu, b Long Pang b and Hao He a

^{*}Tel:+86 029-86177549

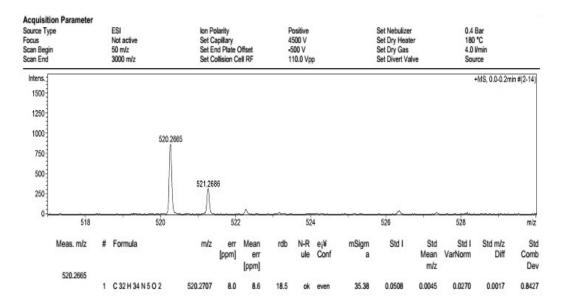


Fig. S1 HRMS of J1

a. School of Pharmaceutical, Xi'an Medical University, Xi'an, Shaanxi 710021, PR China

b. School of Basic Medical Sciences, Xi'an Medical University, Xi'an, Shaanxi 710021, PR China

^{*}E-mail: chengzhao@xiyi.edu.cn

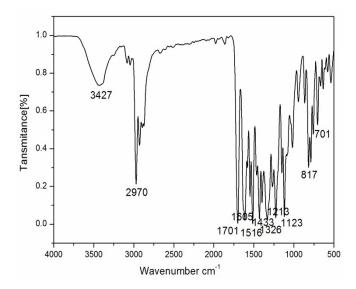


Fig. S2 IR of J1

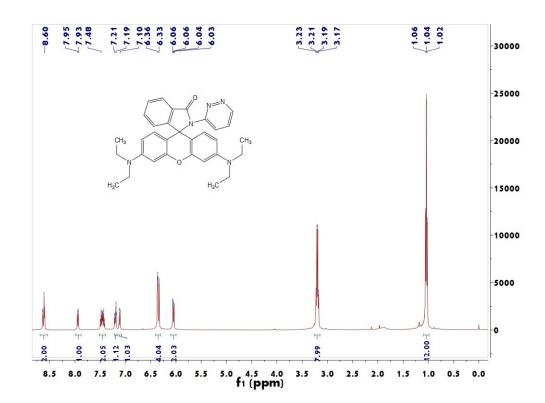


Fig. S3 ¹H NMR of J1

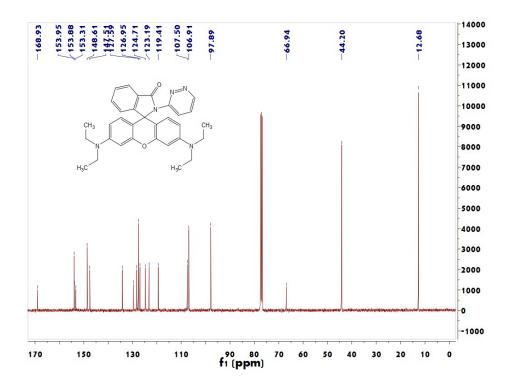


Fig. S4 13 C NMR of J1