## **Supplementary Information**

# Synthesis of Nanofiber Membrane from Acrylonitrile Butadiene Styrene (ABS) Waste Using Electrospinning as Air Filtration Media

Akmal Zulfi,<sup>a</sup> Dian Ahmad Hapidin,<sup>a</sup> Muhammad Miftahul Munir,<sup>a,b,\*</sup> Ferry Iskandar,<sup>a,c</sup> and Khairurrijal Khairurrijal Khairurrijal

Author for correspondence:

### **Supplementary Information Results and Discussion**

#### 1. The FTIR spectra of the solvents (DMF, DMAc, and THF)

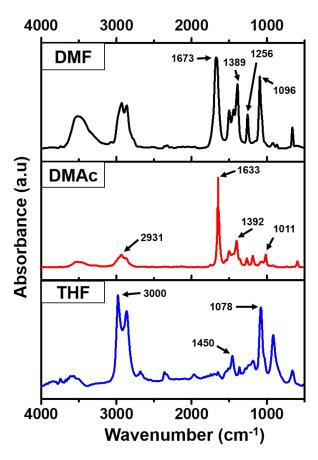


Fig. S1 The FTIR spectra of the DMF, DMAc, and THF solvents.

<sup>&</sup>lt;sup>a</sup>Department of Physics, Faculty of Mathematics and Natural Sciences,

<sup>&</sup>lt;sup>b</sup>Research Center for Biosciences and Biotechnology, Institute for Research and Community Services,

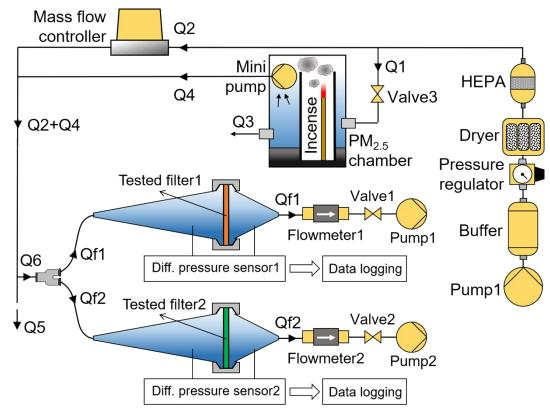
<sup>&</sup>lt;sup>c</sup>Research Center for Nanosciences and Nanotechnology, Institute for Research and Community Services, Institut Teknologi Bandung, Jalan Ganesa 10, Bandung 40132, Indonesia

<sup>\*</sup>miftah@fi.itb.ac.id,

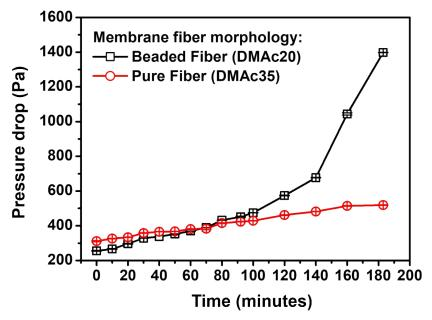
<sup>\*\*</sup>krijal@fi.itb.ac.id

ARTICLE Journal Name

#### 2. The experiment for comparing the filter lifetime



**Fig. S2** The experimental setup for comparing the pressure drop of the filter with beaded fiber (Tested filter1) and pure fiber (Tested filter2).



**Fig. S3** The comparison of the pressure drop over time for the membrane samples with beaded fiber (DMAc20) and pure fiber (DMAc35) morphologies. The experiment was done using the setup in Fig. S2 with incense smoke as the particle source for the test.