Electronic Supplementary Material (ESI) for RSC Advances. This journal is © The Royal Society of Chemistry 2020

Confirmatory Non-Invasive and Non-Destructive Differentiation Between Hemp and Cannabis Using A Hand-Held Raman Spectrometer

Lee Sanchez¹, Conor Filter², David Baltensperger³ and Dmitry Kurouski*1,4

- 1. Department of Biochemistry and Biophysics, Texas A&M University, College Station, Texas 77843, United States
- 2. Texas Farm & Process, LLC, Fort Worth, Texas 76102, United States
- 3. Department of Soil and Crop Sciences, Texas A&M University, College Station, Texas 77843, United States
- 4. The Institute for Quantum Science and Engineering, Texas A&M University, College Station, Texas, 77843, United States

Supplementary Information

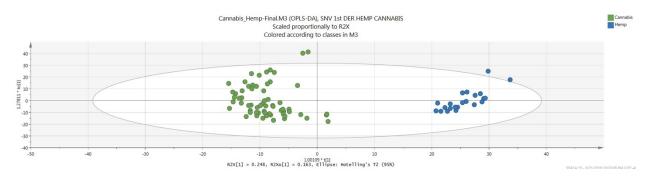


Figure S1. OPLS-DA loadings plot of Raman spectra collected from cannabis (green) and hemp (blue).

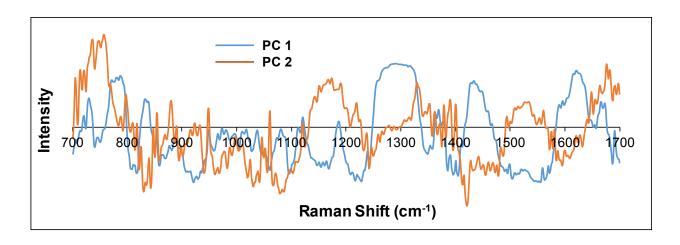
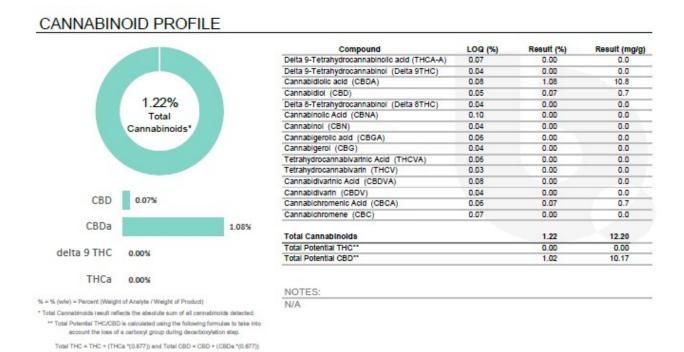
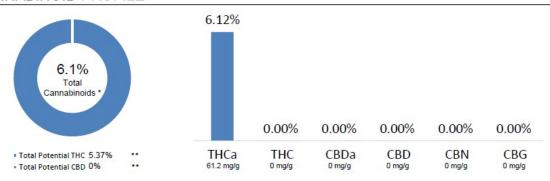


Figure S2. Loading plot of two predictive components in the Raman spectra of three different cannabis varieties.



Results of HPLC analysis of hemp standard

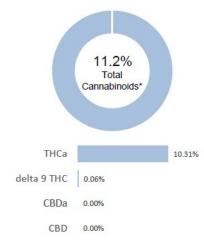
CANNABINOID PROFILE



^{*} Total Cannabinoids result reflects the absolute sum of all cannabinoids detected.

Results of HPLC analysis of GC cannabis

CANNABINOID PROFILE



% = % (w/w) = Percent (Weight of Analyte / Weight of Product)			
	* Total Cannabinoids result reflects the absolute sum of all cannabinoids detected		

Total THC = THC + (THCa *(0.877)) and Total CBD = CBD + (CBDa *(0.877))

Compound	LOQ (%)	Result (%)	Result (mg/g)
Delta 9-Tetrahydrocannabinolic acid (THCA-A)	0.10	10.31	103.1
Delta 9-Tetrahydrocannabinol (Delta 9THC)	0.05	0.06	0.6
Cannabidiolic acid (CBDA)	0.09	0.00	0.0
Cannabidiol (CBD)	0.05	0.00	0.0
Delta 8-Tetrahydrocannabinol (Delta 8THC)	0.05	0.00	0.0
Cannabinolic Acid (CBNA)	0.13	0.00	0.0
Cannabinol (CBN)	0.06	0.00	0.0
Cannabigerolic acid (CBGA)	0.08	0.71	7.1
Cannabigerol (CBG)	0.05	0.00	0.0
Tetrahydrocannabivarinic Acid (THCVA)	0.08	0.00	0.0
Tetrahydrocannabivarin (THCV)	0.08	0.00	0.0
Cannabidivarinic Acid (CBDVA)	0.08	0.00	0.0
Cannabidivarin (CBDV)	0.05	0.00	0.0
Cannabichromenic Acid (CBCA)	0.07	0.12	1.2
Cannabichromene (CBC)	0.09	0.00	0.0
Total Cannabinoids		11.20	112.00
Total Potential THC**		9.10	91.02
Total Potential CBD**		0.00	0.00

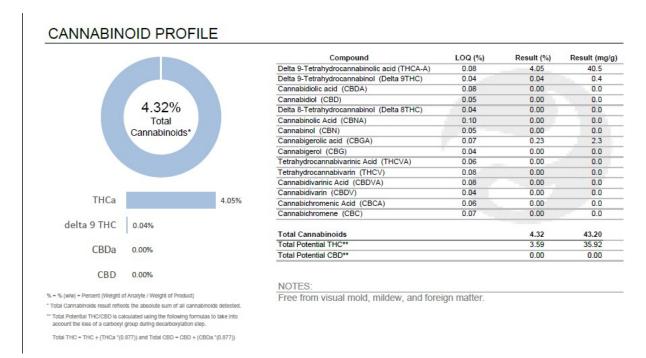
Free from visual mold, mildew, and foreign matter.

Results of HPLC analysis of TCC cannabis

^{**} Total Potential THC/CBD is calculated using the following formulas to take into account the loss of a carboxyl group during decarboxylation step. Total THC = THC + (THCa *(0.877)) and Total CBD = CBD + (CBDa *(0.877))

^{% = % (}w/w) = Percent (Weight of Analyte / Weight of Product)

^{**} Total Potential THC/CBD is calculated using the following formulas to take Into account the loss of a carboxyl group during decarboxylation step.



Results of HPLC analysis of TS cannabis