# Mellitate-Based Coordination Polymers with a Recurring Motif: Controling Dimensionality with Secondary Ligands

Meng-Yuan Li and Slavi C. Sevov\*

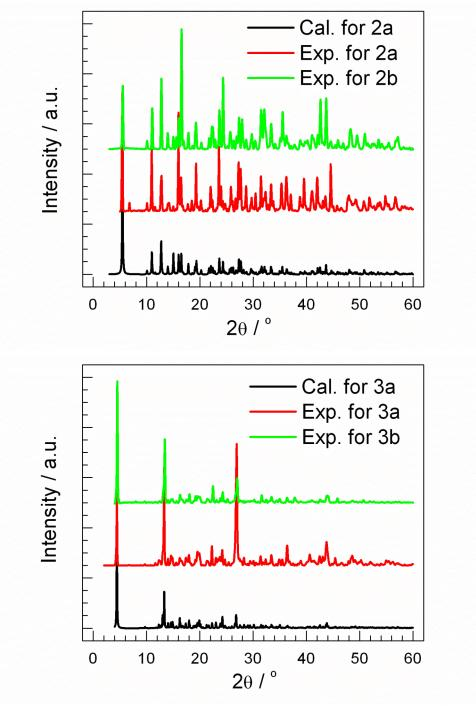


Figure S1. Calculated and experimental PXRD patterns for compounds 2a, 2b, 3a, and 3b

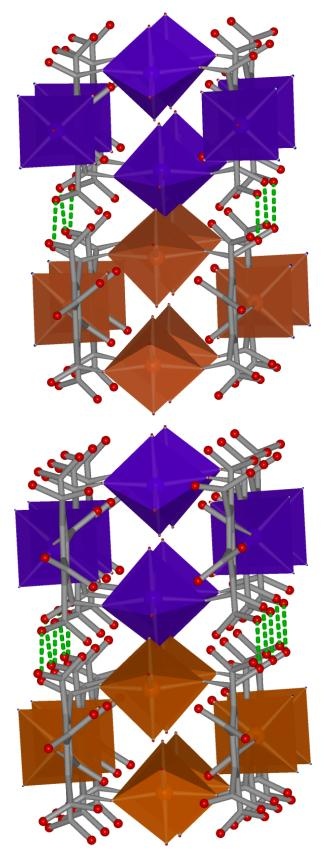


Figure S2. Hydrogen bonds between the 1D-SBUs in compounds 2 (top) and 3 (bottom).

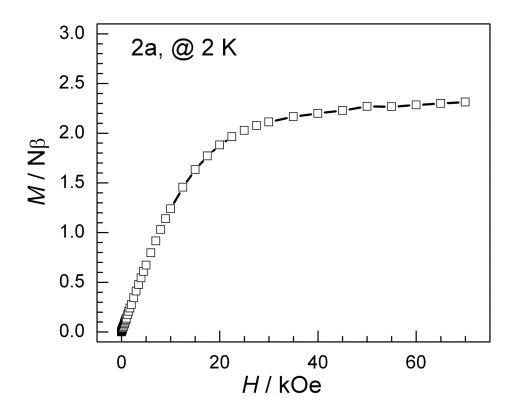


Figure S3. Magnetization vs. H at 2 K for 2a.

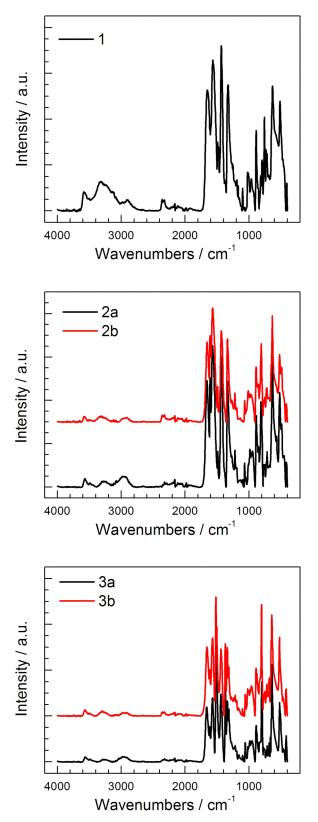


Figure S4. The IR spectra of the five compounds