Electronic Supplementary Material (ESI) for Analyst. This journal is © The Royal Society of Chemistry 2020

Supplementary Information For

Dual-recognition-based determination of ctDNA via the clamping function of

peptide nucleic acid and terminal protection of small-molecule-linked DNA

Chaohui Chen*a, Rongxiang Hea, Zhengtao Zhanga and Yong Chen*a,b

^a Institute for Interdisciplinary Research, Jianghan University, Wuhan 430056, P. R. China

^b Département de Chimie, Ecole Normale Supérieure-PSL Research University, Paris, France

E-mail addresses: chaohui20071220@163.com (C. Chen)

yong.chen@ens.fr (Y. Chen)

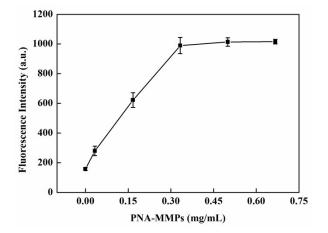


Fig. S1. Effect of PNA-MMPs concentration on fluorescence intensity.

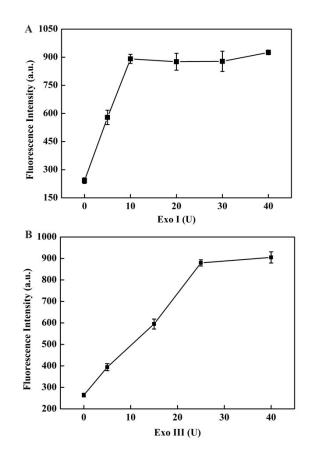


Fig. S2. Effect of the amounts of Exo I and Exo III (in digestion procedures) on fluorescence intensity.

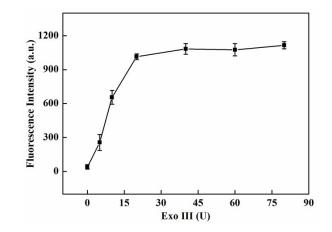


Fig. S3. Effect of the amount of Exo III (in signal amplification step) on fluorescence intensity.

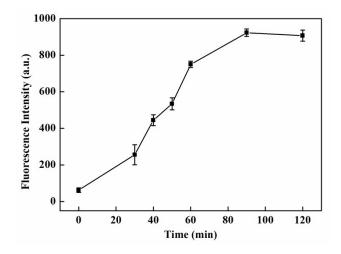


Fig. S4. Effect of the incubation time of Exo III (in signal amplification step) on fluorescence intensity.

Sample number	Added (pM)	Found (pM)	Recovery (%)	RSD (%)
1	3	2.776	92.53	5.16
2	10	1.037	103.7	1.84
3	50	53.25	106.5	3.23
4	100	102.8	102.8	4.67

Table S1. Determination of E542K-ds-ctDNA in normal human serum with this proposed method.