Electronic Supplementary Material (ESI) for Food & Function. This journal is © The Royal Society of Chemistry 2020

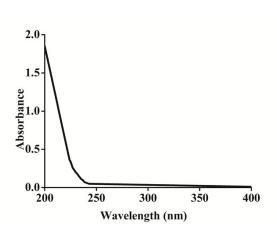


Fig. S1. Ultraviolet spectra of GPOP-1 in the range of 200-400 nm

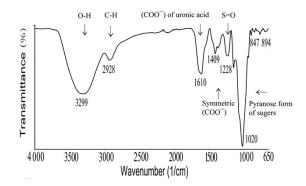


Fig. S2. FT-IR spectra of GPOP-1.

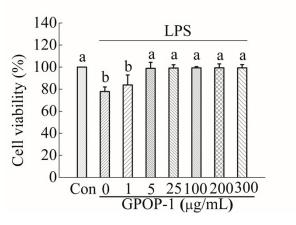


Fig. S3. Effects of GPOP-1 on cell viability.