## Facile Preparation of Porous Palladium Nanocubes via One-pot Process Induced by 1-Hexadecyl-3-methyl Imidazolium Bromide for Methanol Electro-oxidation

Zelin Cui<sup>a</sup>, Xuefeng Bai<sup>a,b,c\*</sup>, Teng Liu<sup>b</sup>

a College of Chemistry and Material Science and Chemical Engineering, Harbin Engineering

University, Harbin 150001, China

b College of Chemistry and Material Sciences, Heilongjiang University, Harbin 150080, China

c Institute of Petrochemistry, Heilongjiang Academy of Sciences, Harbin 150040, China

E-mail: tommybai@126.com

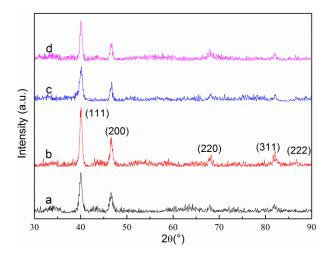


Figure S1. XRD patterns of PdPNs synthesized with a HMIB: Pd<sup>2+</sup> molar ratio of (a) 0.1:1; (b)

0.2:1; (c) 0.6:1; (d) 1:1.

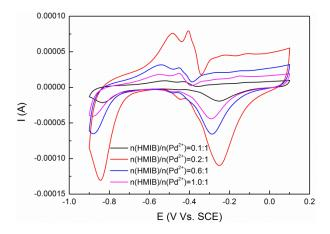


Figure S2. CV curves of PdPNs synthesized with different HMIB: Pd<sup>2+</sup> molar ratio in blank 1 M

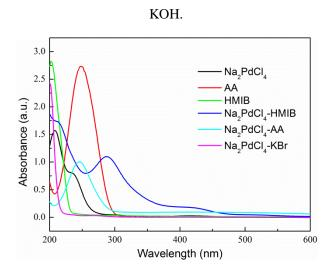


Figure S3. UV/Vis absorption spectra of standard solutions.

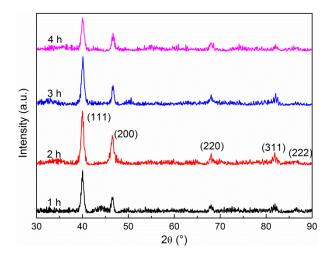


Figure S4. XRD patterns of PdPNs synthesized in different reaction time.

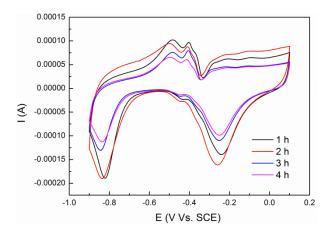


Figure S5. CV curves of PdPNs synthesized in different reaction time in blank 1 M KOH.

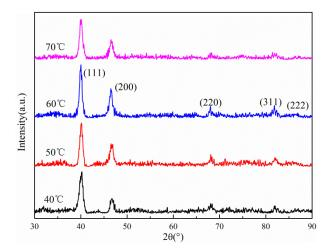


Figure S6. XRD patterns of PdPNs synthesized at different reaction temperature.

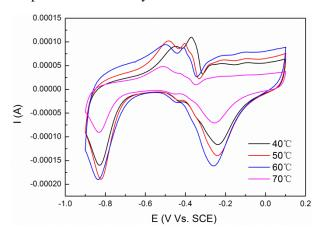


Figure S7. CV curves of PdPNs synthesized at different reaction temperature in blank 1 M KOH.