Electronic Supplementary Information




Fig S1: SEM image of β-NAC

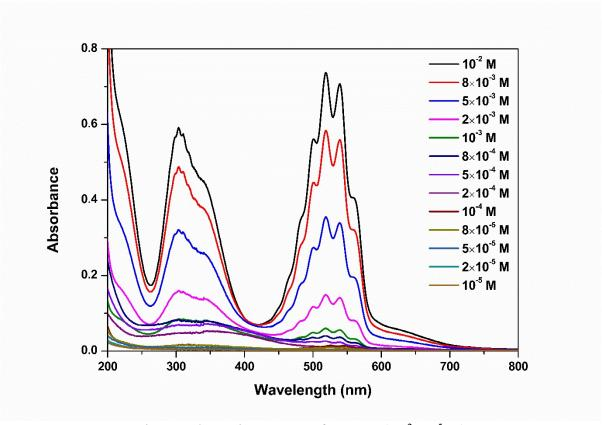


Fig S2: Absorption spectra of KMnO₄ (10⁻²-10⁻⁵ M)

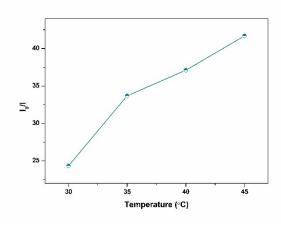


Fig S3: Temperature effect on fluorescence quenching of $\beta\text{-NAC}$