Electronic Supplementary Material (ESI) for Materials Chemistry Frontiers. This journal is © the Partner Organisations 2022

Supporting Information

Thermo-, near-infrared light and water-induced shape memory

polymer with healing fatigued shape memory performance

Yongkang Bai a,b, Leonid Ionovb,*

a. School of Chemical Engineering and Technology, Shaanxi Key Laboratory of Energy Chemical Process Intensification, Institute of Polymer Science in Chemical Engineering, Xi'an Jiaotong University, Xi'an, Shaanxi 710049, PR China;

b.Faculty of Engineering Sciences and Bavarian, Polymer Institute, University of Bayreuth, 95447 Bayreuth, Germany;

Corresponding Author: Leonid Ionov, leonid.ionov@uni-bayreuth.de

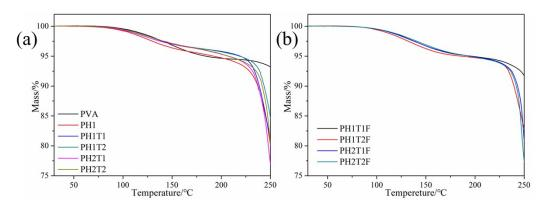


Figure S1 TGA curves PVA and PVA based SMPs




Figure S2 Optical picture of (a) PH1, (b) PH1T1 and (c) PH1T1F

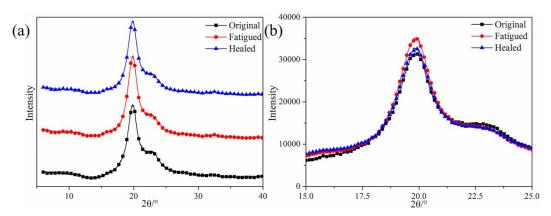


Figure S3 (a) and (b) XRD patterns of original, fatigued and healed PH2T1F

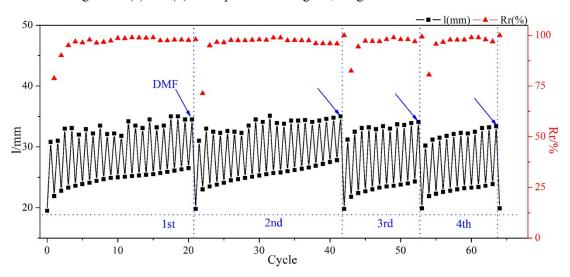


Figure S4 Fatigue-healing behavior of cross-linked EVOH