Electronic Supplementary Material (ESI) for Dalton Transactions. This journal is © The Royal Society of Chemistry 2014

Supporting Information

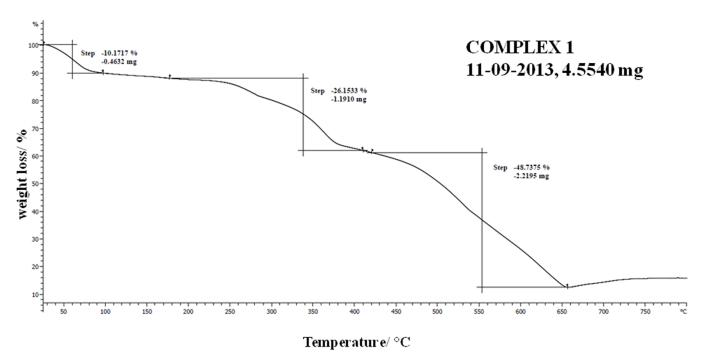


Figure 1 Thermogravimetric curve of compound **1.** Plot of weight loss/ % against temperature/ °C.

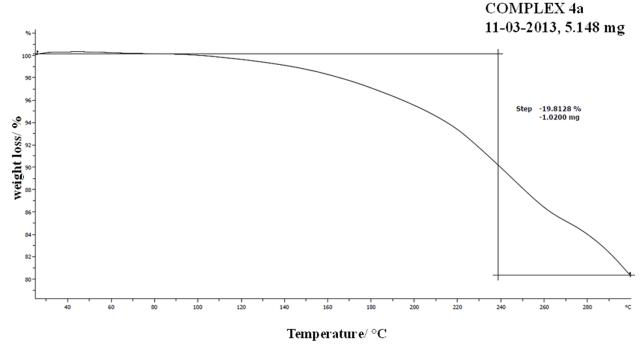


Figure 2 Thermogravimetric curve of compound **4a** . Plot of weight loss/ % against temperature/ °C.

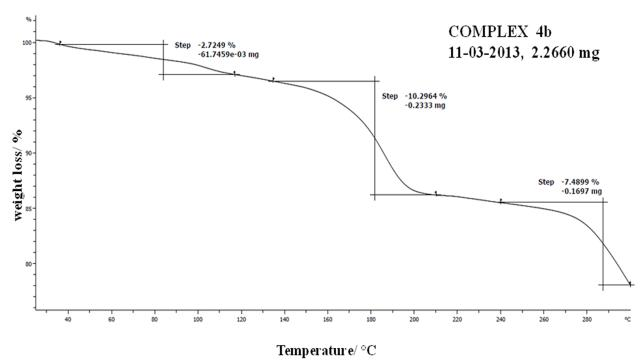


Figure 3 Thermogravimetric curve of compound **4b.** Plot of weight loss/ % against temperature/ °C.

Figure 4 Thermogravimetric curve of compound 4c. Plot of weight loss/ % against temperature/

