Electronic Supplementary Information

The electrocapacitive properties of graphene oxide reduced by urea

Zhibin Lei,^{*a*} Li Lu,^{*a*} X. S. Zhao^{*b*}

 ^a Department of Mechanical Engineering, National University of Singapore, 4 Engineering Drive 4, 117576, Singapore.
^b School of Chemical Engineering, The University of Queensland, ST Lucia, Brisbane, QLD 4072, Australia.

*Corresponding Authors:

Prof./Dr. Li Lu, Department of Mechanical Engineering, National University of Singapore, 9 Engineering Drive 1, Singapore 117576, Singapore Tel: +65-65162236; Fax: +65-67791459; E-mail: luli@nus.edu.sg

Prof./Dr. X. S. (George) Zhao, School of Chemical Engineering, Faculty of Engineering, Architecture and Information Technology, The University of Queensland, St Lucia, Brisbane, QLD 4072, Australia,

Tel: +61-7-33469997; Fax: 61-7-33654199; Email: george.zhao@uq.edu.au

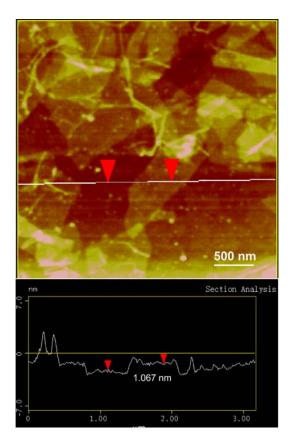


Fig. S1 AFM image of GO deposited on a silicon wafer and height profile from AFM images for selected line across one of the sheet.

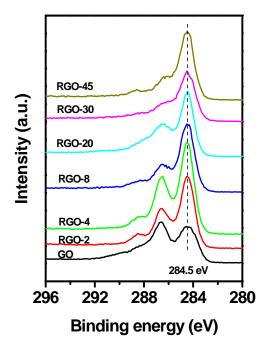


Fig. S2 C 1s XPS spectra of RGO reduced with urea for different times.

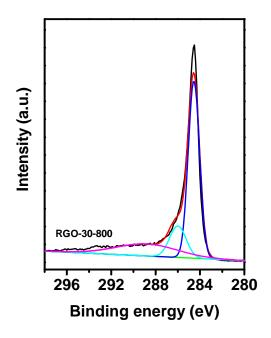


Fig. S3 C 1s spectrum and its deconvolution curves of sample RGO-30-800.

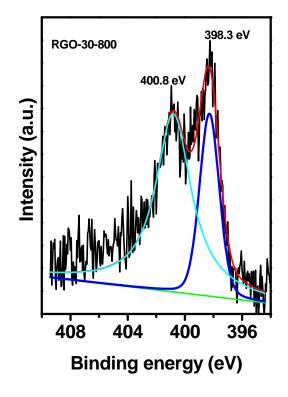


Fig. S4 N 1s spectrum and its deconcovotion curves of sample RGO-30-800.




Fig. S5 FESEM image of RGO paper after thermal annealing at 800 °C for 1 h.