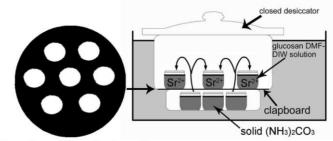
Supplementary Information for

Glucosan controlled biomineralization of SrCO₃ complex nanostructures with superhydrophobicity and adsorption properties

Shuisheng Wu, a,b Shuangfeng Yin,* Huaqiang Cao,* Yuexiang Lu, Jiefu Yin and Baojun Li

E-mail: sfyin73@yahoo.com.cn

E-mail: hqcao@mail.tsinghua.edu.cn



Top view of the clapboard

Scheme S1. Illustration of the SrCO₃ synthesis process




Figure S1. higher magnification of SEM images of SCO-8




Figure S2. SEM images of commercial SrCO₃

Movie. S1 The movie of the sliding angle measurement of as-synthesized SCO-8 nanostructures.

 $[^]a \, College \, of \, Chemistry \, and \, Chemical \, Engineering, \, Hunan \, University, \, Changsha \, 410082, \, Hunan \, P. \, R. \, China.$

^b Department of Chemistry, Tsinghua University, Beijing 100084, P R China.