Electronic Supplementary Information

for

2, 6-substituted pyridine derivative-containing conjugated polymers: Synthesis, photoluminescence and ion-sensing properties

Bin Liu, Huiguang Dai, Yinyin Bao, Fanfan Du, Jiao Tian and Ruke Bai*

CAS Key Laboratory of Soft Matter Chemistry, Department of Polymer Science and

Engineering, University of Science and Technology of China, Hefei, P. R. China
230026.

E-mail: <u>bairk@ustc.edu.cn</u>

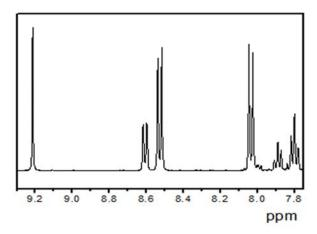
Tel: 0086-551-3600722; Fax: 0086-551-3631760

Contents

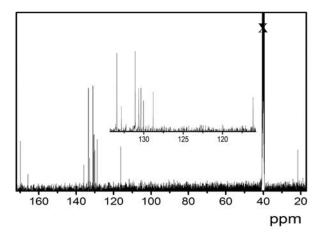
- 1. The characterization data of monomer 9 and polymer P-2
- 2. UV-Vis absorption and emission spectra of P-1 and P-2

1. The characterization data of monomer 9 and polymer P-2

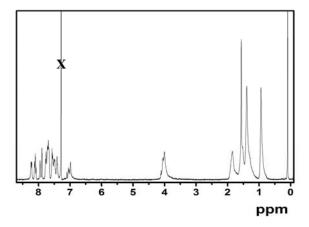
¹H NMR spectra of **9**



¹³C NMR spectra of **9**



¹H NMR spectra of **P-2**



2. UV-Vis absorption and emission spectra of polymer P-1 and P-2.

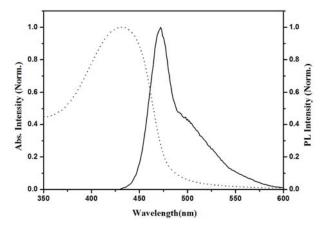


Fig. S1. Normalized UV-Vis absorption and emission spectra of polymer **P-1** in THF. The dash line is absorption spectra and the solid line is emission spectra, respectively.

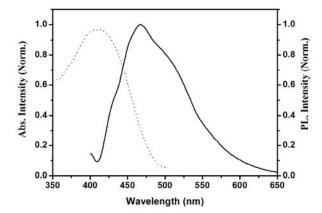


Fig. S2. Normalized UV-Vis absorption and emission spectra of polymer **P-2** in THF. The dash line is absorption spectra and the solid line is emission spectra, respectively.