Electronic Supplementary Material (ESI) for RSC Advances. This journal is © The Royal Society of Chemistry 2014

Supplementary figures

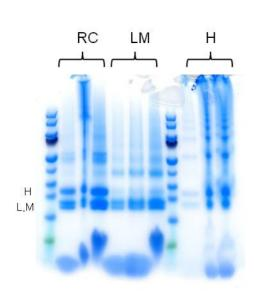


Figure S1. Picture of SDS-PAGE gel for the preparation of the LM-complex from purified RC.

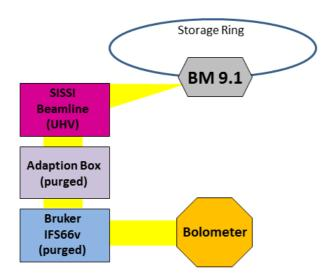


Figure S2. Schematic description of the SISSI beamline.

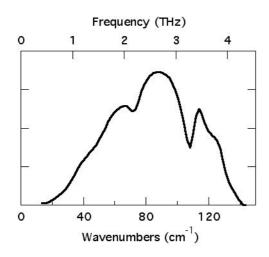


Figure S3. Spectrum of recorded THz radiation at the SISSI beamline with the described detector configuration.