Supporting Information for "Synthesis of Amphiphilic Sun-shaped Copolymer Consisting of Cyclic Perfluorocyclobutyl Aryl Ether-based Backbone and Lateral PMAA Side Chains"

Wenqiang Yao, Yongjun Li, Chun Feng,* Guolin Lu, Xiaoyu Huang*

Key Laboratory of Synthetic and Self-Assembly Chemistry for Organic Functional Molecules, Shanghai Institute of Organic Chemistry, Chinese Academy of Sciences, 345 Lingling Road, Shanghai 200032, P. R. China

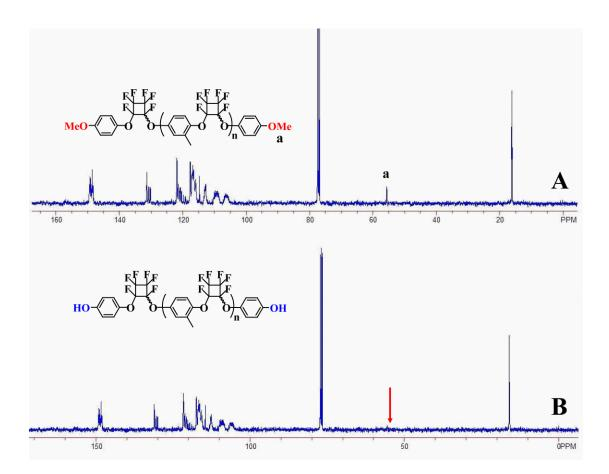


Figure S1. ¹³C NMR spectra of MeO-PMBTFVB-OMe **2** (A) and HO-PMBTFVB-OH **3** (B) in CDCl₃.

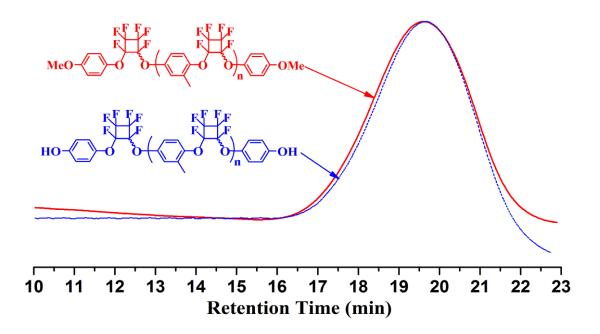


Figure S2. GPC traces of MeO-PMBTFVB-OMe 2 (red) and HO-PMBTFVB-OH 3 (blue) in THF.

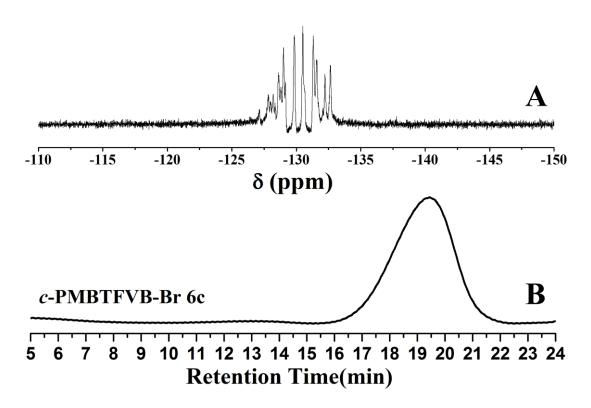


Figure S3. ¹⁹F NMR spectrum (A) and GPC curve (B) of *c*-PMBTFVB-Br 6.

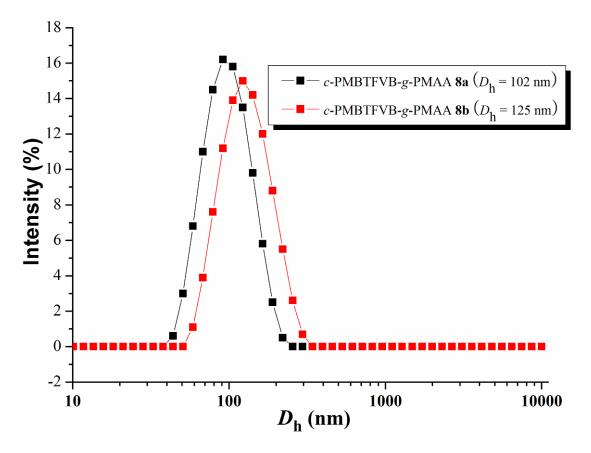


Figure S4. Hydrodynamic diameter distributions of micelles formed by *c*-PMBTFVB-*g*-PMAA **8a** and **8b**.