Electronic Supplementary Information:

Glucono-δ-lactone controlled assembly of graphene oxide hydrogels with selectively reversible gel-sol transition

Huan Huang, Shaoyi Lü, Xuetong Zhang* and Ziqiang Shao

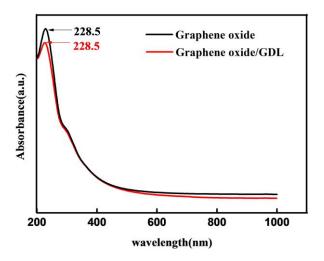


Fig. S1 UV-Vis spectra of GO and its mixture with GDL.




Fig. S2 Precipitations obtained with centrifugation of La(OH)₃, Ni(OH)₂, and Co(OH)₂ suspensions were totally dissolved after introduction of enough amounts of GDL after 24 hours.




Fig. S3 Digital photos of GO hydrogels with different crosslinkers

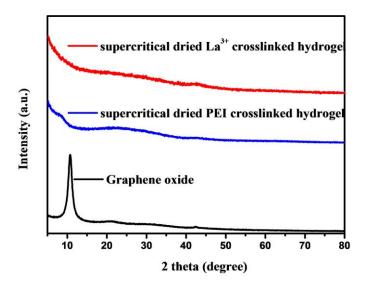


Fig. S4 XRD patterns of supercritical dried La³⁺ and PEI cross-linked GO hydrogels.