Electronic Supplementary material (ESI) for Energy & Environmental Science This journal is © The Royal Society of Chemistry 2013

Supporting Information

3D porous layered double hydroxide grown on graphene as advanced electrochemical pseudocapacitor materials

Luojiang Zhang, Jie Wang, Jiajia Zhu, Xiaogang Zhang*, Kwansan Hui and Kwunnam Hui

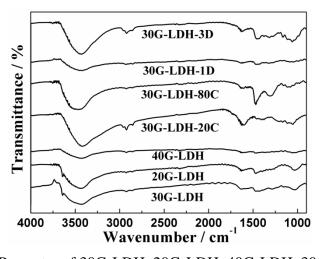


Fig. S1 FT-IR spectra of 30G-LDH, 20G-LDH, 40G-LDH, 30G-LDH-20C, 30G-LDH-80C, 30G-LDH-1D and 30G-LDH-3D

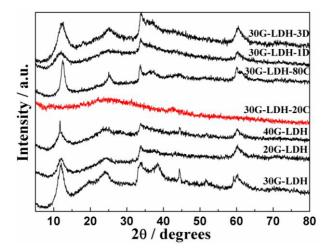


Fig. S2 Powder XRD patterns of 30G-LDH, 20G-LDH, 40G-LDH, 30G-LDH-20C, 30G-LDH-80C, 30G-LDH-1D and 30G-LDH-3D




Fig. S3 Typical FESEM images of (a) 20G-LDH, (b) 40G-LDH, (c, d) 30G-LDH-20C, (e, f) 30G-LDH-80C, (g) 30G-LDH-1D and (h) 30G-LDH-3D

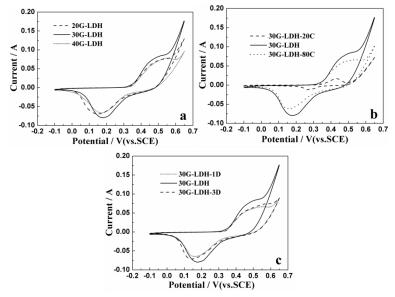


Fig. S4 Cyclic voltammograms of composites synthesized at different (a) feeding ratios, (b) temperatures and (c) time

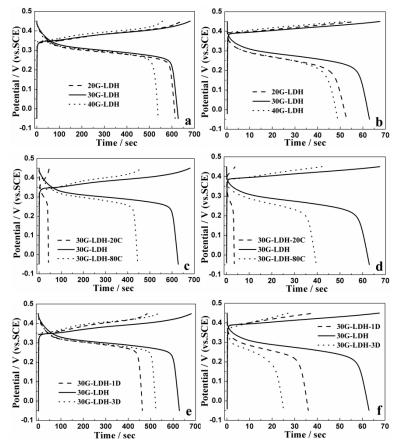


Fig. S5 The charge/discharge curves of composites at current densities of (a,c,e) 1 $A \cdot g^{-1}$ and (b,d,f) 6 $A \cdot g^{-1}$ in 6 M KOH aqueous solution

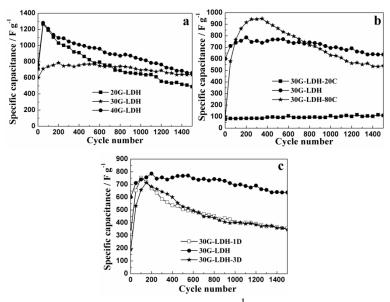


Fig. S6 The cycle life of composites at $6 \text{ A} \cdot \text{g}^{-1}$ in 6 M KOH aqueous solution